YTL HOSPITALITY REIT







Fourth Quarter FY2022 Financial Results

1 August 2022

KEY **HIGHLIGHTS – 4Q FY2022**

YTL HOSPITALITY REIT

FINANCIAL

HIGHLIGHTS

- Income available for distribution of RM17.0 million for 4Q FY2022
- Income available for distribution of RM35.2 million for 2H FY2022
- 2.0670 sen distribution per unit ("DPU") declared for 2H FY2022

CAPITAL

MANAGEMENT

- Average interest rates for the quarter
 - Borrowings in Ringgit Malaysia: 4.1%
 - Borrowings in Australian Dollar (AUD): 2.3%
 - Borrowings in Japanese Yen: 0.8%
- Debt headroom of ~RM2,236 million for acquisitions
 (based on temporary 60% leverage limit permitted until Dec 2022 due to the COVID-19 pandemic)

PORTFOLIO

MANAGEMENT

- Properties in Malaysia and Japan under master leases
- Properties in Australia (FY2022 vs FY2021)
 - Average Occupancy Rate: 43.8% vs 53.3%
 - ADR: AUD222 vs AUD140
 - RevPAR: AUD97 vs AUD75
- Properties in Australia (4Q FY2022 vs 4Q FY2021)
 - Average Occupancy Rate: 62.5% vs 53.5%
 - ADR: AUD273 vs AUD161
 - RevPAR: AUD171 vs AUD86
- Melbourne Marriott Renovation Capex Completed: AUD3.0 million



FINANCIAL PERFORMANCE: 4Q FY2022

YTL HOSPITALITY REIT

1 April - 30 June	4Q FY2022	4Q FY2021_	Change
Total Revenue	106.4	89.4	+ 19.0%
- Hotel Revenue (Management Contracts)	63.0	45.7	+ 37.9%
- Lease Rental (Master Leases) ⁽²⁾	43.4	43.7	(0.7%)
Net Property Income (NPI)	56.8	54.7	+ 3.7%
- Management Contracts	16.0	13.5	+ 17.9%
- Master Leases ⁽²⁾	40.8	41.2	(0.9%)
Income available for distribution	17.0	17.7	(3.7%)

⁽¹⁾ Increased mainly due to the reopening of international borders resulted in improvements to hotel occupancy as well as average daily rates.

⁽²⁾ MFRS16 Leases recognises the lease income on a straight line basis over the tenure of the lease notwithstanding the rental variations.

YTL HOSPITALITY REIT

1 January - 30 June	2H FY2022	2H FY2021	Change
Total Revenue	183.9	168.4	+ 9.2%
- Hotel Revenue (Management Contracts)	96.8	80.9	+ 19.6%
- Lease Rental (Master Leases) ⁽³⁾	87.1	87.5	(0.5%)
Net Property Income (NPI)	101.3	103.1	(1.8%)
- Management Contracts	19.6	21.0	(6.8%)
- Master Leases ⁽³⁾	81.7	82.1	(0.5%)
Income available for distribution	35.2	36.7	(4.0%)
Income distribution	35.2	40.1	(12.2%)
- from current period	35.2	36.7	(4.0%)
- from others	0.0	3.4	N.A.
Distribution per unit (DPU) (sen)	2.0670	2.3531	(12.2%)

- (1) Increased mainly due to the reopening of international borders following the exit of government group business programme at the end of 3Q FY 2022.
- (2) Decreased mainly due to (i) additional operating costs after exiting the government isolation group business programme and (ii) absence of subsidy provided under the JobKeeper payment scheme which ended in 3Q FY2021.
- (3) MFRS16 Leases recognises the lease income on a straight line basis over the tenure of the lease notwithstanding the rental variations.

STATEMENT OF **FINANCIAL POSITION**

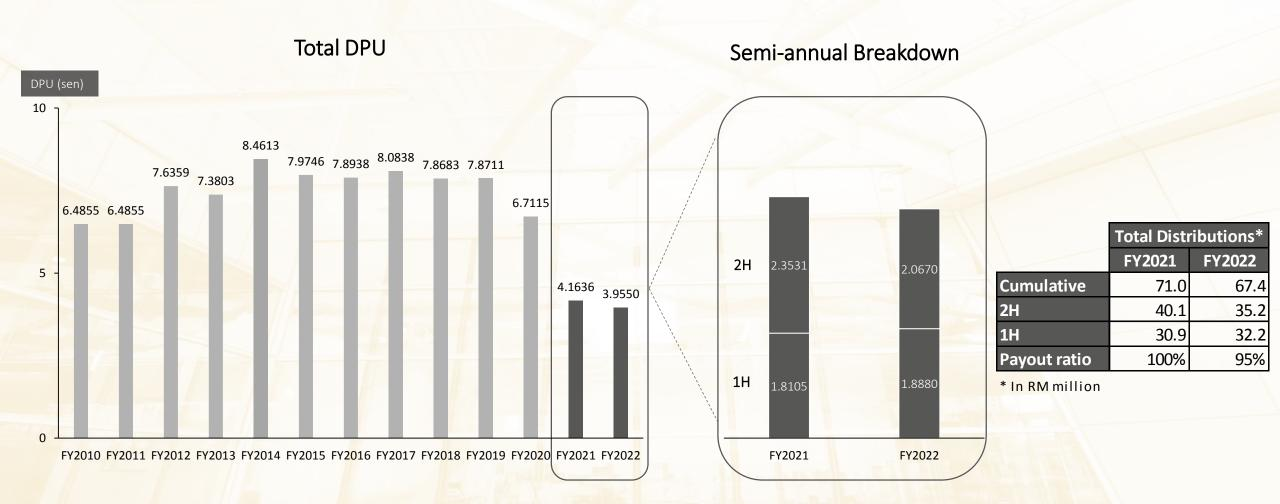
YTL HOSPITALITY REIT

RM ('000)	As at 30 June 2022 (Unaudited)	As at 30 June 2021 (Audited)	Change
Investment properties	2,754,328	2,772,788	(0.7%)
Property, plant and equipment	1,971,944	1,928,046	+2.3%
Cash & cash equivalents	83,633	106,702	(21.6%)
Other assets	92,345	64,338	+43.5%
Total Assets	4,902,250	4,871,874	+ 0.6%
		- T	
Borrowings	2,038,550	2,085,260	(2.2%)
Other liabilities	90,952	81,295	+11.9%
Total Liabilities	2,129,502	2,166,555	(1.7%)
Net Asset Value (NAV)	2,772,748 ⁽¹⁾	2,705,319	+ 2.5%
Number of units in circulation ('000)	1,704,389	1,704,389	-
NAV per unit (RM)	1.627	1.587	+ 2.5%

⁽¹⁾ After total income distribution of RM67.4 million in respect of FY2022.

DPU **PERFORMANCE**

YTL HOSPITALITY REIT



Notes.

- 1. Quarterly distributions commenced during the financial year ended 30 June 2014. Change of income distribution frequency from quarterly to semi-annually distributions effective the financial quarter ended 31 March 2020.
- 2. DPUs subsequent to the issuance of 380,000,000 new placement units on 16 December 2016 are based on the enlarged number of units in issue.

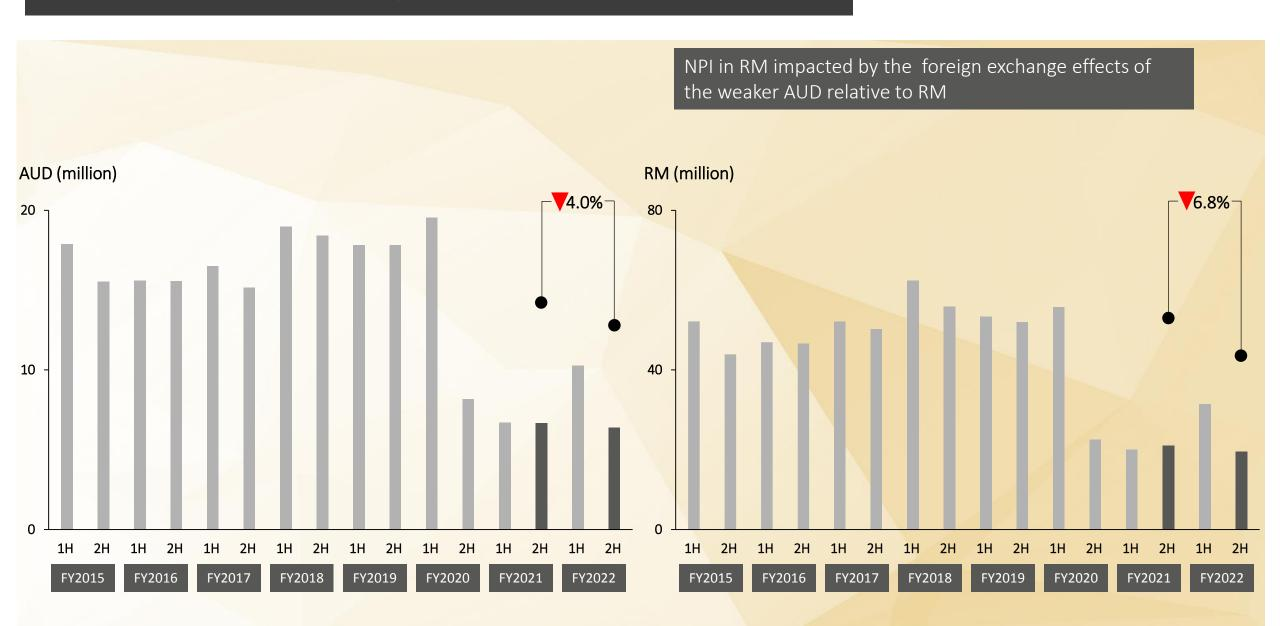
REVALUATION SURPLUS OF RM212 million

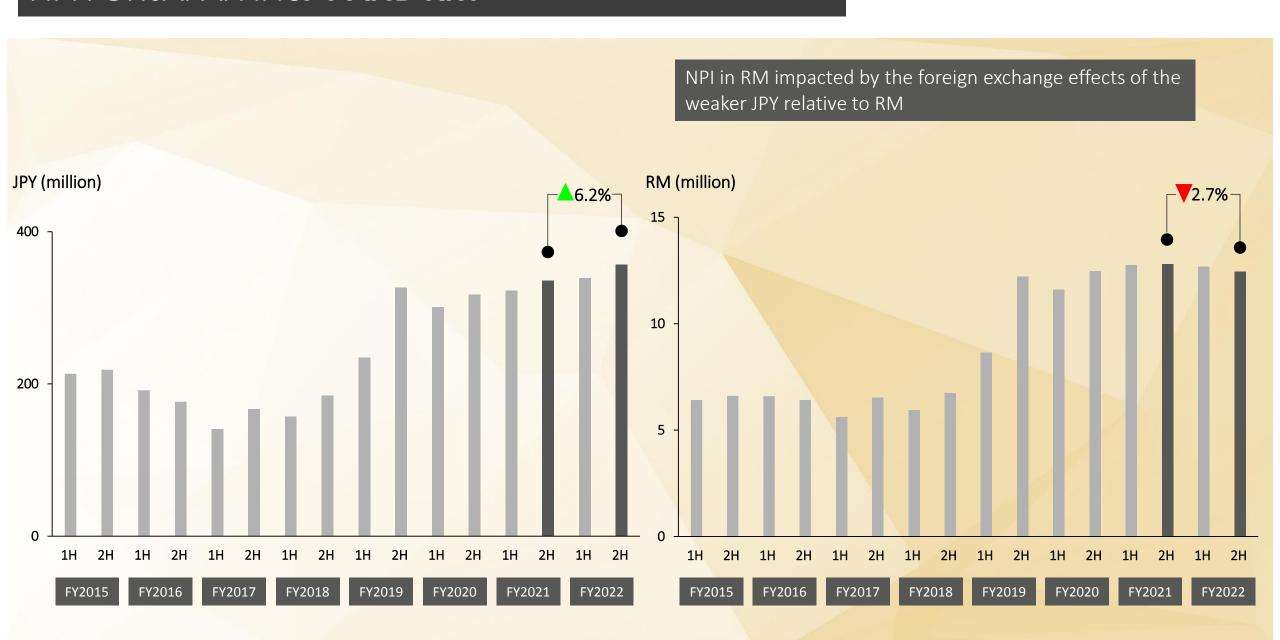
YTL HOSPITALITY REIT

DURING 4Q FY2022

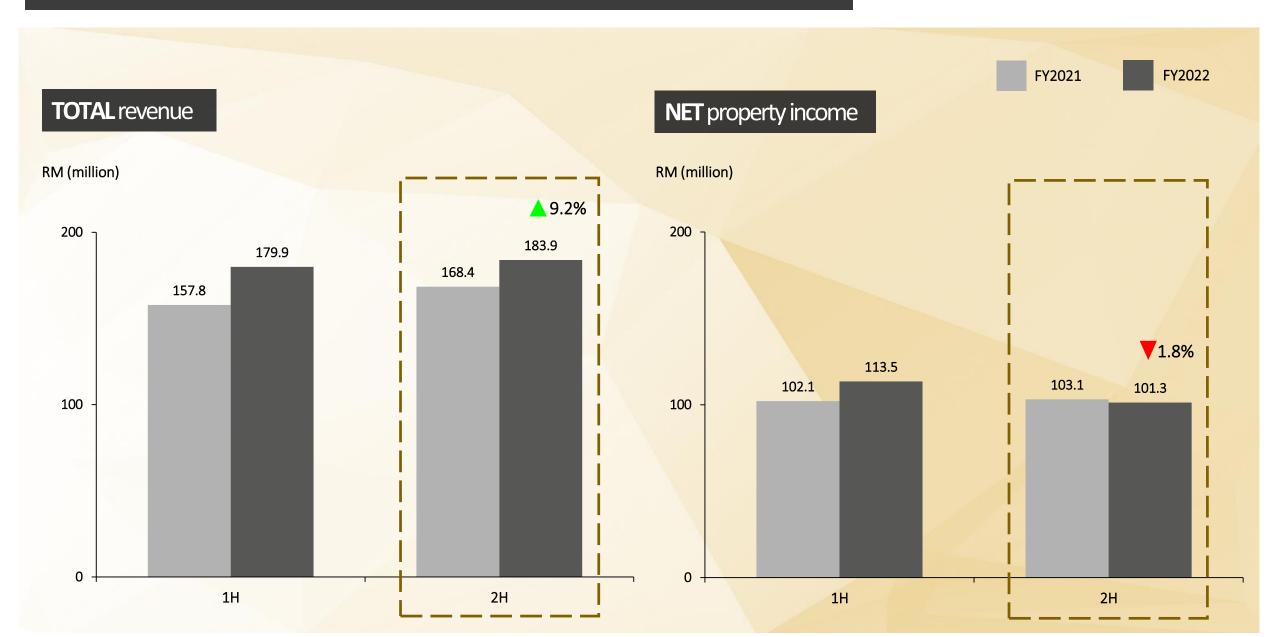
RM (million)	JAPANESE properties		RM (million)	
483	Hilton Niseko VillageThe Green Leaf Niseko Village	+ RM42.4 mil + RM 0.7 mil	526	
1,886	AUSTRALIAN properties - Sydney Harbour Marriott - Brisbane Marriott - Melbourne Marriott	+ RM135.6 mil + RM 10.6 mil + RM 13.4 mil	2,046	
2,249 Total : 4,618	MALAYSIAN properties - JW Marriott Hotel Kuala Lumpur - The Ritz-Carlton, Kuala Lumpur - Suite Wing - The Ritz-Carlton, Kuala Lumpur - Hotel Wing - AC Hotel Penang Bukit Jambul - AC Hotel Kuala Lumpur Titiwangsa - AC Hotel Kuantan City Centre - Pangkor Laut Resort - Tanjong Jara Resort - Cameron Highlands Resort - The Majestic Hotel Kuala Lumpur	+ RM2.4 mil + RM3.9 mil + RM0.9 mil + RM0.4 mil + RM0.5 mil + RM0.5 mil - + RM0.3 mil	2,258 Total : 4,830	
Prior to revaluation	- The Majestic Hotel Ruala Lumpur	IIM C.UIVIN +	After revaluation	

NPI FOR AUSTRALIA IN **AUD AND RM**

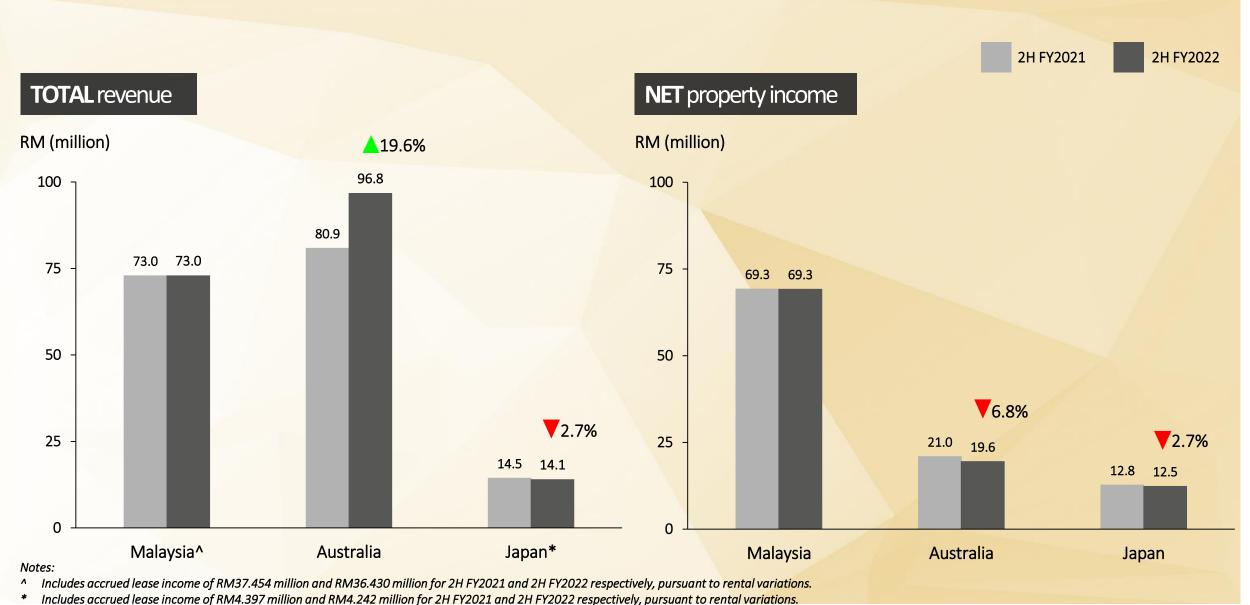




HALF YEARLY FINANCIAL PERFORMANCE



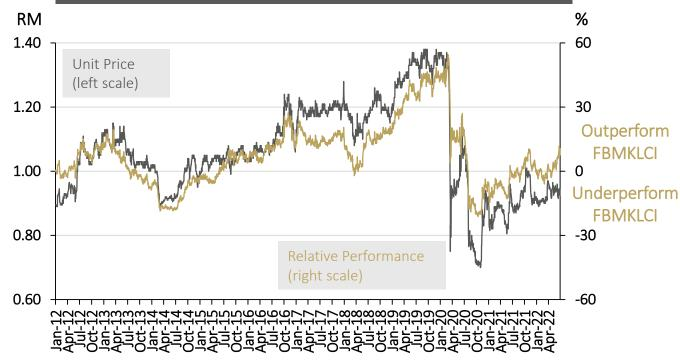
2H FY2022 FINANCIAL PERFORMANCE BY COUNTRY



UNIT PRICE PERFORMANCE

YTL HOSPITALITY REIT

YTL Hospitality REIT's Unit Price Movement & Relative Performance to FBMKLCI (1 January 2012 to 30 June 2022)



YTL Hospitality REIT's Unit Price Movement & Relative Performance to REIT Index (1 October 2017 to 30 June 2022)



Clo	sing price ⁽¹⁾	RM0.945
Ma	rket Cap (RM) ⁽¹⁾	RM1,611 mil
Un	its issued ⁽¹⁾	1,704,388,889
Ave	erage daily traded volume for	

Notes:

277.9

- (1) As at 30 June 2022.
- (2) For the quarter ended 30 June 2022.

Source: Bloombera

4Q FY2022 ('000 units) (2)

TRADING STATISTIC



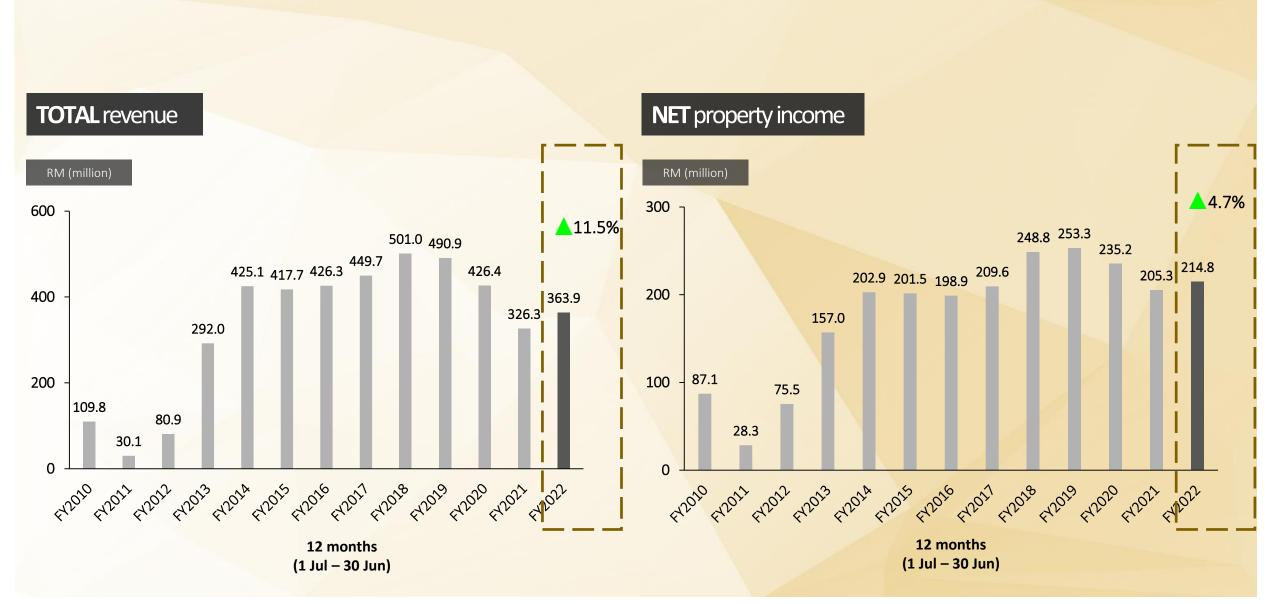
1 July - 30 June	FY2022	FY2021_	Change
Total Revenue	363.9	326.3	+ 11.5%
- Hotel Revenue (Management Contracts)	189.3	151.1	+ 25.3% ⁽¹⁾
- Lease Rental (Master Leases)	174.5	175.2	(0.4%)
Net Property Income (NPI)	214.8	205.3	+ 4.7%
- Management Contracts	51. <mark>0</mark>	41.1	+ 24.2%
- Master Leases ⁽²⁾	163.8	164.2	(0.2%)
Income available for distribution	71.0	71.0	-
Income distribution	67.4	71.0	(5.0%)
- from current year	67.4	71.0	(5.0%)
Distribution per unit (DPU) (sen)	3.9550	4.1636	(5.0%)
Payout ratio (%)	95.0	100.0	(5.0 pp*)

^{*} pp = change in percentage points

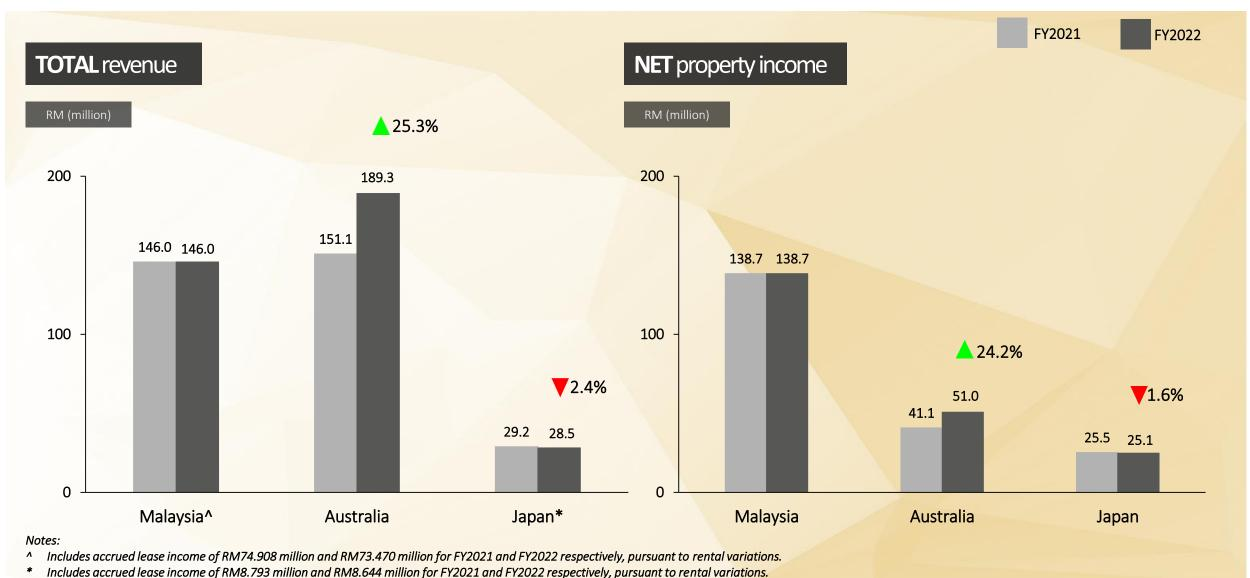
⁽¹⁾ Increased mainly from the reopening of international borders and the higher income received under the government isolation group business programme.

⁽²⁾ MFRS16 Leases recognises the lease income on a straight line basis over the tenure of the lease notwithstanding the rental variations.

YEARLY FINANCIAL PERFORMANCES

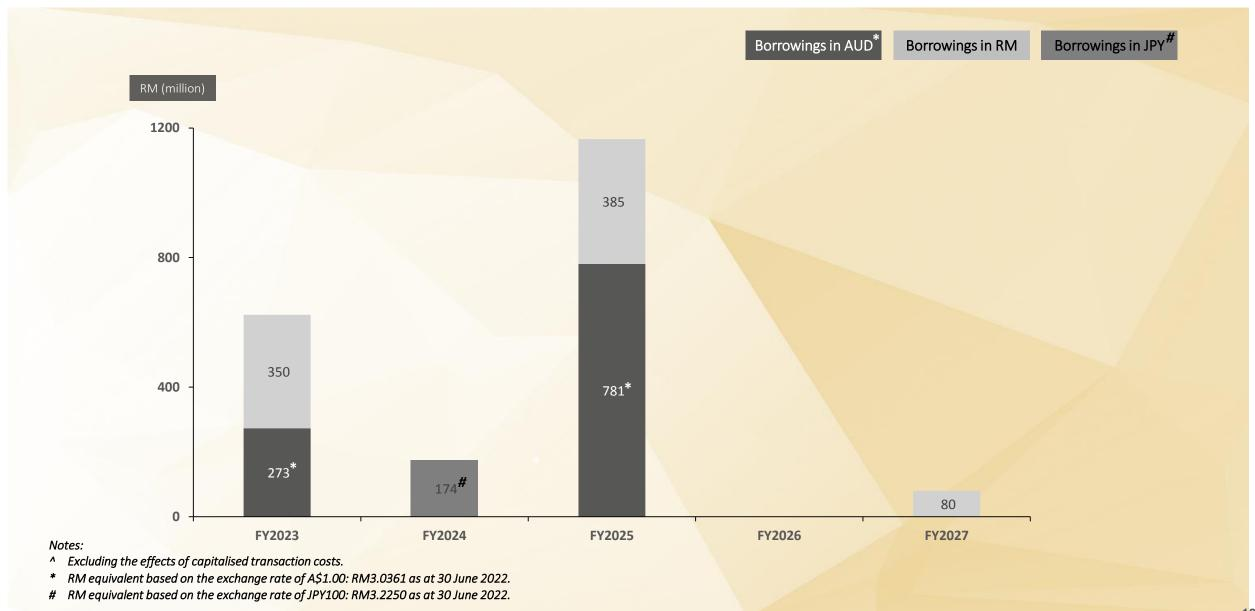


FINANCIAL PERFORMANCES BY COUNTRY

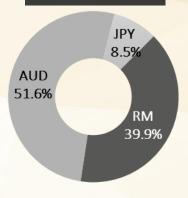




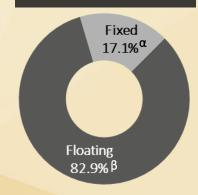
DEBT^ MATURITY PROFILE







INTEREST RATE



Change

(2.0%)+ 2.1%

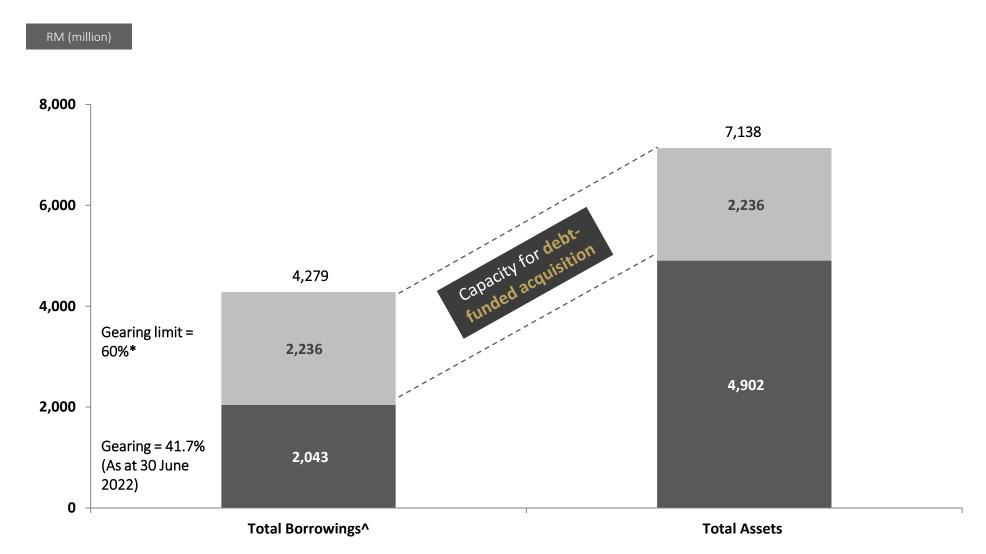
(1.7 pp)

+ 0.2 pp

0.6 x

	30 June 2022	31 March 2022
Borrowings^ (RM'000)	2,043,095	2,084,868
Total Asset Value (RM'000)	4,902,250	4,801,920
Gearing (%)	41.7%	43.4%
Average Interest Rates (%) *		
- Borrowings in Ringgit Malaysia	4.1%	4.1%
- Borrowings in Australian Dollar	2.3%	2.1%
- Borrowings in Japanese Yen	0.8%	0.8%
Interest Cover * #	3.6 x	3.0 x

- For the respective Quarter.
- Excluding the effects of capitalised transaction costs.
- Computed as NPI / Finance Cost
- Denominated in RM.
- 51.6% denominated in AUD, 8.5% denominated in JPY and 22.8% denominated in RM.

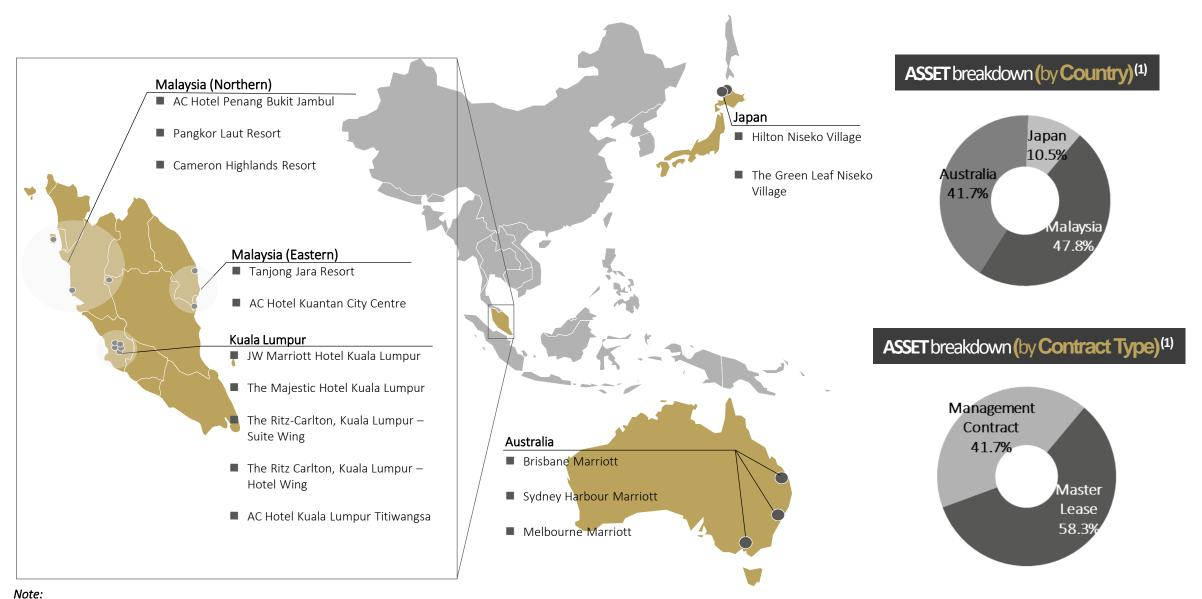


- Excluding the effects of capitalised transaction costs.
- * SC granted temporary increase in gearing limit from 50% to 60% until 31 December 2022.



LUXURY HOTELS & SERVICED RESIDENCES IN **3 COUNTRIES**

YTL HOSPITALITY REIT



(1) Based on investment properties and property, plant & equipment as at 30 June 2022.

PORTFOLIO VALUATION

YTL HOSPITALITY REIT

Danamanti	No. of	Year	Purchase Price	Annual Lease Rental ⁽¹⁾	Valuatio	n (million)	Changes since
Property	Rooms	Acquired	(million)	(RM million)	FY2021	FY2022 ⁽²⁾	acquisition
Malaysia			RM		RM	RM	
JW Marriott Hotel Kuala Lumpur	578	2005	331.0	14.85	523.5	526.5	+59.1%
The Ritz-Carlton, Kuala Lumpur -							
Suite Wing	114	2007 & 2011	198.0	8.60	316.5	321.0	+62.1%
The Ritz-Carlton, Kuala Lumpur -							
Hotel Wing	251	2011	250.0	11.35	360.0	361.0	+44.4%
AC Hotel Penang Bukit Jambul	427	2011	100.0	4.52	122.9	125.0	+25.0%
AC Hotel Kuala Lumpur Titiwangsa	364	2011	100.0	4.52	142.0	144.5	+44.5%
AC Hotel Kuantan City Centre	215	2011	75.0	3.31	92.4	94.5	+26.0%
Pangkor Laut Resort	97	2011	97.0	4.63	122.0	122.0	+25.8%
Tanjong Jara Resort	100	2011	87.0	3.86	104.7	105.0	+20.7%
Cameron Highlands Resort	56	2011	50.0	2.21	61.0	61.0	+22.0%
The Majestic Hotel Kuala Lumpur	300	2017	380.0	13.30	396.5	397.5	+4.6%
Total Malaysia	2,502		1,668.0	71.15	2,241.5	2,258.0	+35.4%
Japan			JPY		JPY	JPY	
Hilton Niseko Village	506	2011	6,000.0	8.57 (3)	8,060.0	9,300.0	+55.0%
The Green Leaf Niseko Village	200	2018	6,000.0	10.16	6,070.0	6,090.0	+1.5%
Total Japan	706		12,000.0	18.73	14,130.0	15,390.0	+28.3%
Australia			AUD		AUD	AUD	
Sydney Harbour Marriott	595	2012	249.0	n.a.	460.0	489.0	+96.4%
Brisbane Marriott	267	2012	113.0	n.a.	85.0	85.0	(24.8%)
Melbourne Marriott	186	2012	53.0	n.a.	73.5	76.5	+44.3%
Total Australia	1,048	20.2	415.0		618.5	650.5	+56.7%
TOTAL	4,256						

⁽¹⁾ Derived by annualising the applicable monthly rental as at 30 June 2022.

⁽²⁾ As at 31 May 2022.

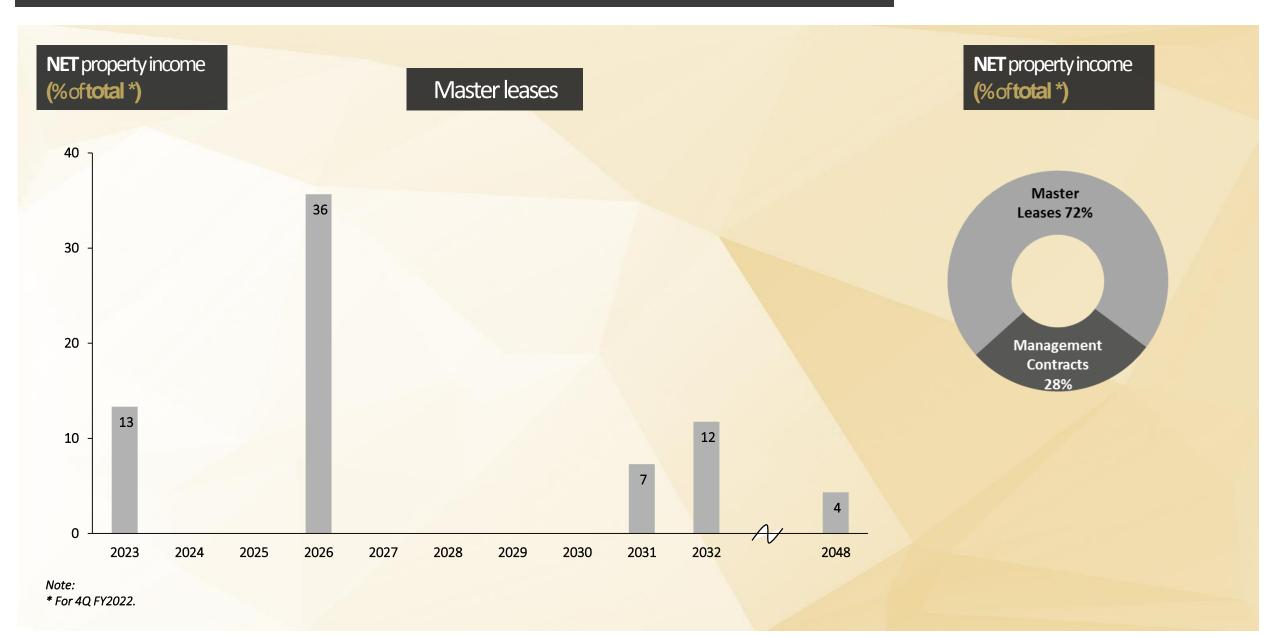
⁽³⁾ RM equivalent based on the exchange rate of JPY100:RM3.2250 as at 30 June 2022.

	FY2013	FY2014	FY2015	FY2016	FY2017	FY2018	FY2019	FY2020	FY2021	FY2022
Malaysia				Unde	er Master Le	eases				
Japan	Under Master Leases									
Australia	83.1% (1)	84.2%	84.4%	86.4%	86.9%	87.8%	84.9%	73.1% ⁽²⁾	53.3% ⁽²⁾	43.8% ⁽²⁾

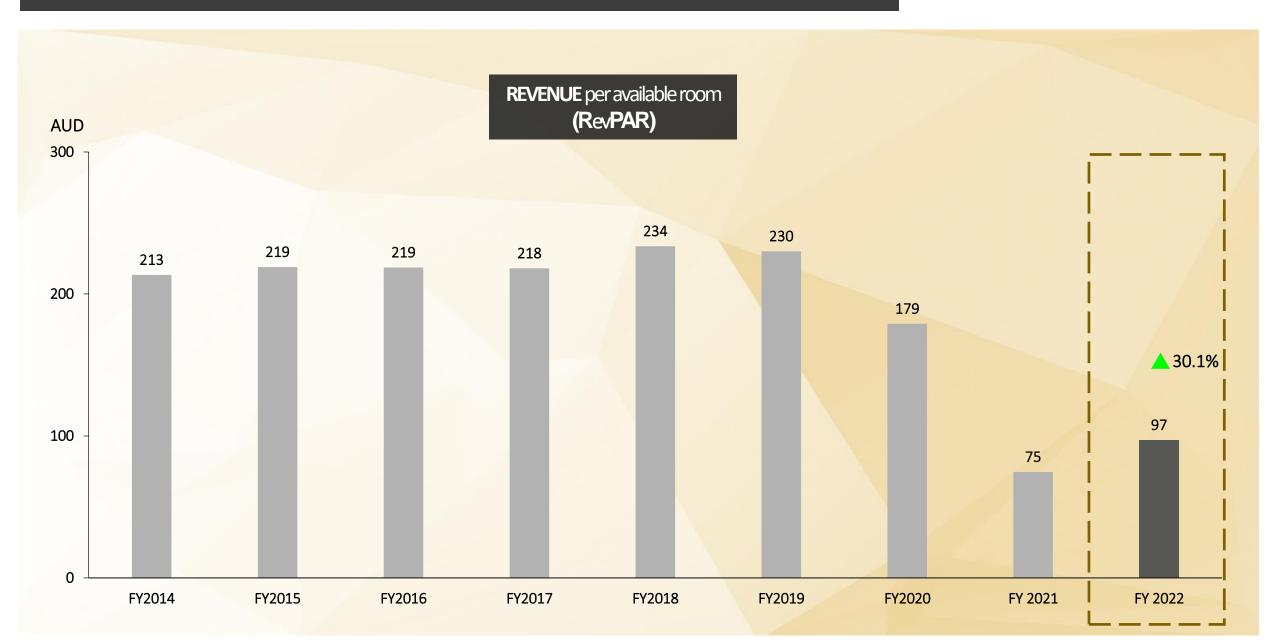
Notes:

(2) Due to the impact of the COVID-19 pandemic.

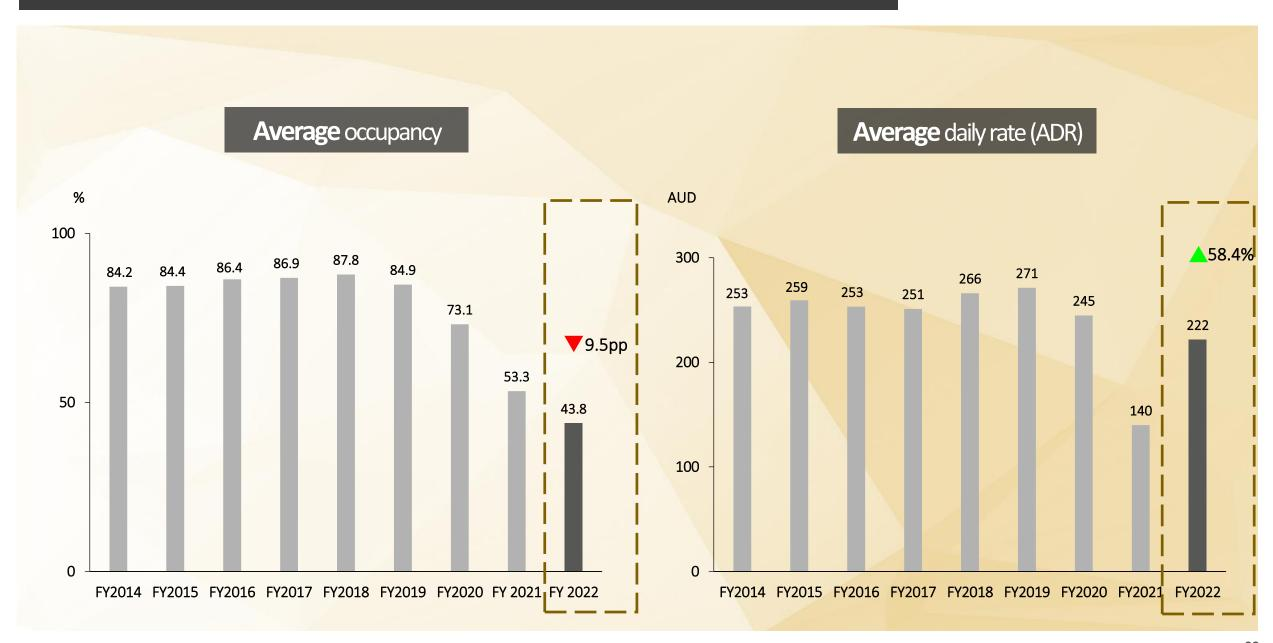
⁽¹⁾ For 1 July 2012 to 30 June 2013 which includes certain pre-acquisition period as the properties were acquired on 29 November 2012.



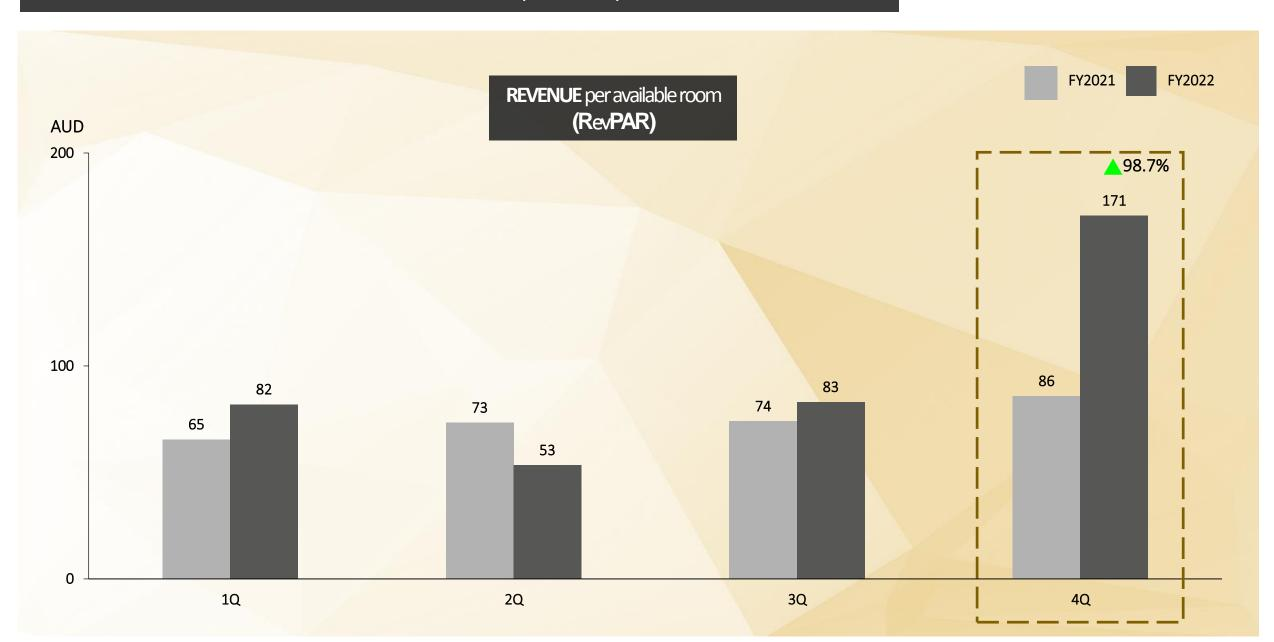
AUSTRALIA YEARLY HOTEL PERFORMANCE (1 OF 2)



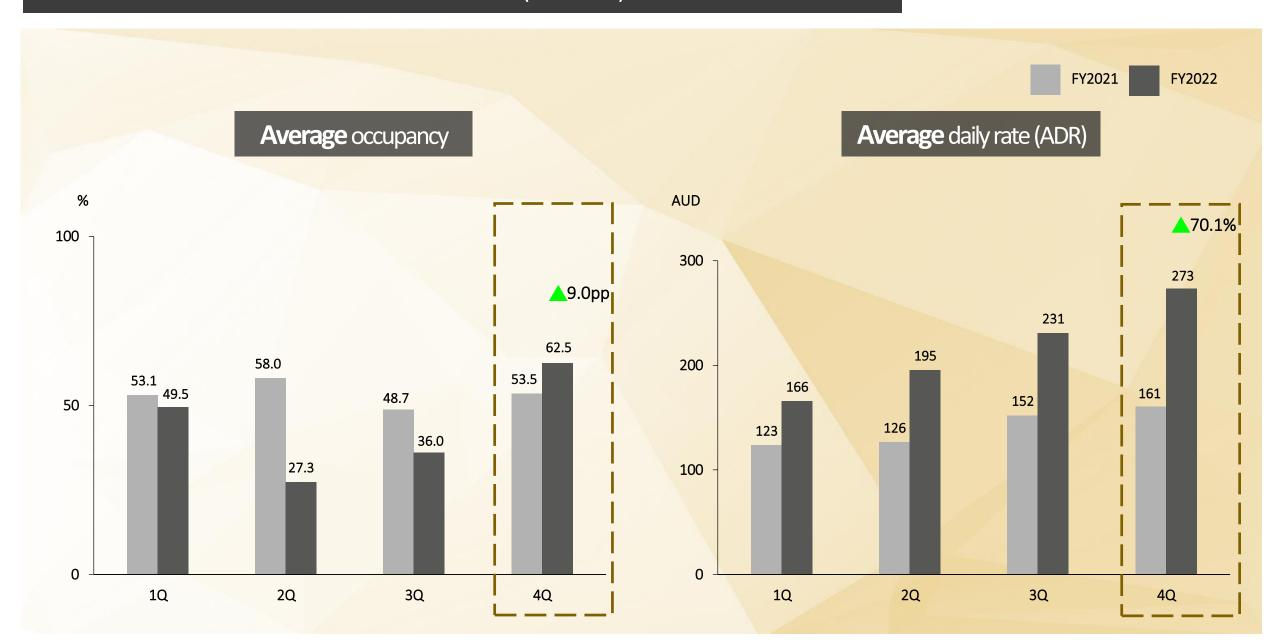
AUSTRALIA YEARLY HOTEL PERFORMANCE (2 OF 2)



AUSTRALIA HOTEL PERFORMANCE (1 OF 2)



AUSTRALIA HOTEL PERFORMANCE (2 OF 2)





5

Appendices

JW MARRIOTT HOTEL **KUALA LUMPUR**

YTL HOSPITALITY REIT

Address	No. 183, Jalan Bukit Bintang, 55100 Kuala Lumpur
Description	A 5-star hotel with 578 rooms located on part of an 8-level podium block and entire 24-level tower block of Starhill Gallery together with car park bays located partially at basement 1 and 4 and the entire basement 2, 3 and 5 of JW Marriott Hotel Kuala Lumpur
Tenure	Freehold
Master lease expiry	31 December 2023
Master lease remaining (1)	1 year
Annual rental (2)	Hotel: RM14.85 million Car park: RM2.04 million
No. of rooms	578
Acquisition date	16 December 2005
Valuation ⁽³⁾	RM526.5 million



- 1. Lease remaining calculated as at 30 June 2022. There is an option for the lessee to renew the lease upon expiry.
- 2. Derived by annualising the applicable monthly rental as at 30 June 2022. Supplementary agreement executed to vary existing lease to reflect the terms of the rental variation on the hotel property.
- 3. As at 31 May 2022.

Address	No. 5, Jalan Sultan Hishamuddin, 50000 Kuala Lumpur
Description	A 5-star hotel comprising Majestic Wing (original historic hotel building) with 47 luxurious suites, Tower Wing with 253 guestrooms and suites, Majestic Ballroom with seating capacity of 1,200 for banquet or 1,500 theatre-style, Contango restaurant with seating capacity of 250, Colonial Cafe with seating capacity of 120, Orchid Conservatory with seating capacity of 15 and 3 levels of basement car park
Tenure	90-year registered lease expiring on 11 May 2091
Master lease expiry	2 November 2032
Master lease remaining (1)	10 years
Annual rental ⁽²⁾	RM13.30 million
No. of rooms	300
Acquisition date	3 November 2017
Valuation ⁽³⁾	RM397.5 million



- 1. Lease remaining calculated as at 30 June 2022. There is an option for the lessee to renew the lease upon expiry.
- 2. Derived by annualising the applicable monthly rental as at 30 June 2022. Supplementary agreement executed to vary existing lease to reflect the terms of the rental variation.
- 3. As at 31 May 2022.

THE RITZ-CARLTON, **KUALA LUMPUR – SUITE WING**

YTL HOSPITALITY REIT

Address	No. 168, Jalan Imbi, 55100 Kuala Lumpur
Description	Parcel 1: 60 units of hotel suites, 4 levels of commercial podium, 1 level of facilities deck and 2 levels of basement car park Parcel 2: 50 units of hotel suites, 4 units of penthouses and 1 level of basement car park
Tenure	Freehold
Master lease expiry	30 June 2031
Master lease remaining (1)	9 years
Annual rental ⁽²⁾	RM8.60 million
No. of rooms	114
Acquisition date	16 May 2007 & 15 November 2011
Valuation (3)	Parcel 1: RM216.0 million Parcel 2: RM105.0 million



- 1. Lease remaining calculated as at 30 June 2022. There is an option for the lessee to renew the lease upon expiry.
- 2. Derived by annualising the applicable monthly rental as at 30 June 2022. Supplementary agreement executed to vary existing lease to reflect the terms of the rental variation.
- 3. As at 31 May 2022.

THE RITZ-CARLTON, **KUALA LUMPUR – HOTEL WING**

YTL HOSPITALITY REIT

Address	No. 168, Jalan Imbi, 55100 Kuala Lumpur
Description	22-storey 5-star hotel building comprising 251 rooms with 4-storey basement car park
Tenure	Freehold
Master lease expiry	14 November 2026
Master lease remaining (1)	4 years
Annual rental ⁽²⁾	RM11.35 million
No. of rooms	251
Acquisition date	15 November 2011
Valuation ⁽³⁾	RM361.0 million



- 1. Lease remaining calculated as at 30 June 2022. There is an option for the lessee to renew the lease upon expiry.
- 2. Derived by annualising the applicable monthly rental as at 30 June 2022. Supplementary agreement executed to vary existing lease to reflect the terms of the rental variation.
- 3. As at 31 May 2022.

AC HOTEL **KUALA LUMPUR TITIWANGSA**

YTL HOSPITALITY REIT

Address	No. 9, Jalan Lumut, Off Jalan Ipoh, 50400 Kuala Lumpur
Description	17-storey hotel building with 364 rooms and 2-storey basement car park
Tenure	Freehold
Master lease expiry	14 November 2026
Master lease remaining (1)	4 years
Annual rental ⁽²⁾	RM4.52 million
No. of rooms	364
Acquisition date	15 November 2011
Valuation ⁽³⁾	RM144.5 million



- 1. Lease remaining calculated as at 30 June 2022. There is an option for the lessee to renew the lease upon expiry.
- 2. Derived by annualising the applicable monthly rental as at 30 June 2022. Supplementary agreement executed to vary existing lease to reflect the terms of the rental variation.
- 3. As at 31 May 2022.

Address	No. 213, Jalan Bukit Gambir, Bukit Jambul, 11950 Pulau Pinang
Description	17-storey Hotel Wing with 238 hotel rooms and 26-storey Suite Wing with 189 hotel suites with an annexed 3-storey podium
Tenure	99-year leasehold expiring on 27 October 2094
Master lease expiry	14 November 2026
Master lease remaining (1)	4 years
Annual rental ⁽²⁾	RM4.52 million
No. of rooms	427
Acquisition date	15 November 2011
Valuation ⁽³⁾	RM125.0 million



- 1. Lease remaining calculated as at 30 June 2022. There is an option for the lessee to renew the lease upon expiry.
- 2. Derived by annualising the applicable monthly rental as at 30 June 2022. Supplementary agreement executed to vary existing lease to reflect the terms of the rental variation.
- 3. As at 31 May 2022.

Address	Jalan Teluk Sisek, 25000 Kuantan, Pahang
Description	8-storey hotel building with 215 rooms
Tenure	99-year leasehold expiring on 11 July 2092
Master lease expiry	14 November 2026
Master lease remaining (1)	4 years
Annual rental ⁽²⁾	RM3.31 million
No. of rooms	215
Acquisition date	15 November 2011
Valuation (3)	RM94.5 million



- 1. Lease remaining calculated as at 30 June 2022. There is an option for the lessee to renew the lease upon expiry.
- 2. Derived by annualising the applicable monthly rental as at 30 June 2022. Supplementary agreement executed to vary existing lease to reflect the terms of the rental variation.
- 3. As at 31 May 2022.

Auldrens	Pangkor Laut Island, 32200 Lumut, Perak
Address	Darul Ridzuan
	36 units of Garden Villas, 52 units of Hill
Description	Villas, 8 units of Beach Villas and 1 unit of
2 000 in parent	Pavarotti Suite
	99-year registered lease expiring on 21 May
Tenure	2095
Master lease expiry	14 November 2026
Master lease remaining (1)	4 years
Annual rental (2)	RM4.63 million
No. of rooms	97
Acquisition date	15 November 2011
Valuation ⁽³⁾	RM122.0 million
Valuation	1111122.0 111111011



- 1. Lease remaining calculated as at 30 June 2022. There is an option for the lessee to renew the lease upon expiry.
- 2. Derived by annualising the applicable monthly rental as at 30 June 2022. Supplementary agreement executed to vary existing lease to reflect the terms of the rental variation.
- 3. As at 31 May 2022.

Address	Batu 8, Off Jalan Dungun, 23000 Dungun, Terengganu Darul Iman
Description	Small luxury boutique resort with 100 rooms
Tenure	60-year leasehold expiring on 4 December 2067
Master lease expiry	14 November 2026
Master lease remaining (1)	4 years
Annual rental ⁽²⁾	RM3.86 million
No. of rooms	100
Acquisition date	15 November 2011
Valuation ⁽³⁾	RM105.0 million



- 1. Lease remaining calculated as at 30 June 2022. There is an option for the lessee to renew the lease upon expiry.
- 2. Derived by annualising the applicable monthly rental as at 30 June 2022. Supplementary agreement executed to vary existing lease to reflect the terms of the rental variation.
- 3. As at 31 May 2022.

Address	By the Golf Course, 39000 Tanah Rata, Cameron Highlands, Pahang Darul Makmur
Description	3-storey luxury resort with a 2-storey spa village block with 56 rooms and suites and a single storey building
Tenure	99-year leasehold expiring on 9 December 2108
Master lease expiry	14 November 2026
Master lease remaining (1)	4 years
Annual rental ⁽²⁾	RM2.21 million
No. of rooms	56
Acquisition date	15 November 2011
Valuation ⁽³⁾	RM61.0 million



- 1. Lease remaining calculated as at 30 June 2022. There is an option for the lessee to renew the lease upon expiry.
- 2. Derived by annualising the applicable monthly rental as at 30 June 2022. Supplementary agreement executed to vary existing lease to reflect the terms of the rental variation.
- 3. As at 31 May 2022.

Address	Aza-Soga, Niseko-cho, Abuta-gun, Hokkaido
Description	16-storey hotel building with 1-storey of basement comprising 506 rooms
Tenure	Freehold
Master lease expiry	21 December 2026
Master lease remaining (1)	4 years
Annual rental (2)	RM8.57 million
No. of rooms	506
Acquisition date	22 December 2011
Valuation (3, 4)	JPY9,300 million (RM299.93 million)



- 1. Lease remaining calculated as at 30 June 2022. There is an option for the lessee to renew the lease upon expiry.
- 2. Derived by annualising the applicable monthly rental as at 30 June 2022. Supplementary agreement executed to vary existing lease to reflect the terms of the rental variation.
- 3. As at 31 May 2022.
- 4. RM equivalent based on the exchange rate of JPY100:RM3.2250 as at 30 June 2022.

Address	Aza-Higashiyama, Niseko-cho, Abuta-gun, Hokkaido
Description	5-storey hotel building with 1-storey of basement comprising 200 rooms
Tenure	Freehold
Master lease expiry	25 September 2048
Master lease remaining (1)	26 years
Annual rental (2,4)	JPY315 million (RM10.16 million)
No. of rooms	200
Acquisition date	26 September 2018
Valuation (3, 4)	JPY6,090 million (RM196.40 million)




- 1. Lease remaining calculated as at 30 June 2022. There is an option for the lessee to renew the lease upon expiry.
- 2. Derived by annualising the applicable monthly rental as at 30 June 2022.
- 3. As at 31 May 2022.
- 4. RM equivalent based on the exchange rate of JPY100:RM3.2250 as at 30 June 2022.

Address	30 Pitt Street, Sydney, New South Wales
Description	33-storey hotel building with central atrium comprising 595 rooms including 3 levels of basement with car parking bays
Tenure	Freehold
No. of rooms	595
Acquisition date	29 November 2012
Valuation (1, 2)	AUD489.0 million (RM1,484.65 million)



- 1. As at 31 May 2022.
- 2. RM equivalent based on the exchange rate of A\$1.00:RM3.0361 as at 30 June 2022.

Address	515 Queen Street, Brisbane, Queensland
Description	28-storey hotel building comprising 267 rooms with 3 levels of basement with car parking bays
Tenure	Freehold
No. of rooms	267
Acquisition date	29 November 2012
Valuation (1, 2)	AUD85.0 million (RM258.07 million)



- 1. As at 31 May 2022.
- 2. RM equivalent based on the exchange rate of A\$1.00:RM3.0361 as at 30 June 2022.

Address	Corner Exhibition and Lonsdale Streets, Melbourne, Victoria
Description	16-storey hotel building comprising 186 rooms with 5 split levels of car park
Tenure	Freehold
No. of rooms	186
Acquisition date	29 November 2012
Valuation (1, 2)	AUD76.5 million (RM232.26 million)



- 1. As at 31 May 2022.
- 2. RM equivalent based on the exchange rate of A\$1.00:RM3.0361 as at 30 June 2022.

DISCLAIMER



This presentation shall be read in conjunction with YTL Hospitality REIT's interim financial report for the quarter ended 30 June 2022, a copy of which is available on www.bursamalaysia.com and www.ytlhospitalityreit.com.

This presentation is for information purposes only and does not constitute an offer, invitation, solicitation or advertisement with respect to the purchase or sale or subscription of any units or securities of YTL Hospitality REIT and no part of it shall form the basis of, or be relied on in connection with, any contract, commitment, credit evaluation or investment decision whatsoever or any recommendation to subscribe, sell or purchase any units or securities of YTL Hospitality REIT. Each interested party should make its own independent assessment and obtain its own independent legal or other advice thereon.

This presentation may not be used for any purpose, may not be distributed to or disclosed to or filed with any other person including any government or regulatory authority, and may not be reproduced in any form, in whole or in part.

This presentation is not intended for distribution, publication or use in the United States or any other countries or jurisdiction prohibited or restricted by its applicable laws. Neither this document nor any part or copy of it may be taken or transmitted into the United States or distributed, directly or indirectly, in the United States.

This presentation may contain forward looking statements which are subject to changes due to a number of risks, uncertainties and assumptions. Representative examples of these factors include (without limitation) general industry and economic conditions, interest rate trends, cost of capital and capital availability including availability of financing in the amounts and on the terms necessary to support future business, availability of real estate properties, competition from other companies/entities, changes in operating expenses including employee wages, benefits and training and property expenses and regulatory and public policy changes. These forward looking statements are based on estimates and assumptions of the management's current view of future events and these forward looking statements speak only as at the date of which they are made. None of YTL Hospitality REIT, its trustee, its manager, any of its or their respective agents, employees or advisors intends or has any duty or obligation to supplement, amend, update or revise any forward looking statement contained herein to reflect any changes in circumstances, conditions, events or expectations upon which any such forward looking statement is based. Past performance is not necessarily indicative of its future performance. Nothing in this presentation is, or should be relied on, as a promise or representation as to the future.

Neither YTL Hospitality REIT, its trustee, its manager, any of its or their respective agents, employees or advisors accept any liability or responsibility for the accuracy or reliability or completeness of, nor makes nor will make any representation or warranty, express or implied, with respect to, the information contained in this presentation or on which this presentation is based.

Any discrepancy between the individual amounts and the total thereof in this document is due to rounding.



PINTAR PROJEK SDN BHD

199401028328 (314009-W)

Manager of YTL Hospitality REIT

33rd Floor Menara YTL 205 Jalan Bukit Bintang 55100 Kuala Lumpur Malaysia

Tel: 603 2038 0888 Fax: 603 2038 0388

Email: ir@ytlhospitalityreit.com www.ytlhospitalityreit.com