YTL HOSPITALITY REIT







Fourth Quarter FY2018 Financial Results

31 July 2018

KEY HIGHLIGHTS – 4Q FY2018

YTL HOSPITALITY REIT

FINANCIAL HIGHLIGHTS

- Income available for distribution of RM33.5 million, +9.2% q-o-q
- 1.9651 sen distribution per unit (**"DPU"**) declared for 4Q FY2018

CAPITAL

MANAGEMENT

- Average interest rates for the quarter
 - Borrowings in Ringgit Malaysia: 5.0%
 - Borrowings in Australian Dollar: 4.5%
- Debt headroom of ~RM1,119 million for acquisitions
 (Leverage limit reduced to 50% under new regulatory guidelines)

PORTFOLIO

MANAGEMENT

- Properties in Malaysia and Japan under master leases
- 4Q FY2018 and FY2018 average occupancy rate for properties in Australia: 85.8% and 87.8% respectively
- 4Q FY2018 RevPAR for properties in Australia at AUD
 214, 4.2% higher as compared to 4Q FY2017
- FY2018 RevPAR for properties in Australia at AUD 234,
 7.1% higher as compared to FY2017
- Planned renovation capex
 - Brisbane Marriott: AUD20 million
 - Melbourne Marriott: AUD1 million



FINANCIAL PERFORMANCE: 4Q FY2018

YTL HOSPITALITY REIT

1 April - 30 June	4Q FY2018	4Q FY2017 __	Change
Total Revenue	116.6	111.1	+ 4.9%
- Hotel Revenue (Management Contracts)	79.0	81.1	(2.6%)
- Lease Rental (Master Leases)	37.6	30.1	+ 25.2% ⁽¹⁾
Net Property Income (NPI)	58.1	47.8	+ 21.5%
- Management Contracts	23.0	20.1	+ 14.1% ⁽²⁾
- Master Leases	35.1	27.7	+ 26.9% ⁽¹⁾
Income available for distribution	33.5	30.7	+ 9.2%
Income distribution	3 <mark>3.</mark> 5	32.9	+ 1.8%
- from current quarter	33.5	30.7	+ 9.2%
- from others	0.0	2.2	(100.0%)
Distribution per unit (DPU) (sen)	1.9651	1.9306	+ 1.8%
Payout ratio (%)	100.0	100.0	0.0 pp*

^{*} pp = change in percentage points

⁽¹⁾ The increase was mainly due to (i) the acquisition of The Majestic Hotel Kuala Lumpur in November 2017; (ii) the 5% step-up lease rental income for one property; and (iii) additional rentals from The Ritz-Carlton, Kuala Lumpur-Suite Wing and The Ritz Carlton, Kuala Lumpur-Hotel Wing effective June 2017 after completion of the refurbishment works.

⁽²⁾ Increase due to cost saving initiatives.

STATEMENT OF **FINANCIAL POSITION**

YTL HOSPITALITY REIT

RM ('000)	As at 30 June 2018 (Unaudited)	As at 30 June 2017 (Audited)	Change
Investment properties	2,371,618	1,937,647	+ 22.4%
Property, plant and equipment	1,947,753	1,921,844	+1.3%
Cash & cash equivalents	155,457	142,462	+9.1%
Other assets	36,827	37,253	(1.1%)
Total Assets	4,511,655	4,039,206	+ 11.7%
Borrowings	1,687,694	1,404,590	+ 20.2%
Other liabilities	105,450	103,625	+1.8%
Total Liabilities	1,793,1 <mark>4</mark> 4	1,508,215	+ 18.9%
Net Asset Value (NAV)	2,718,511	2,530,991	+ 7.4%
Number of units in circulation ('000)	1,704,389	1,704,389	0.0%
NAV per unit (RM)	1.595 ⁽³⁾	1.485	+ 7.4%

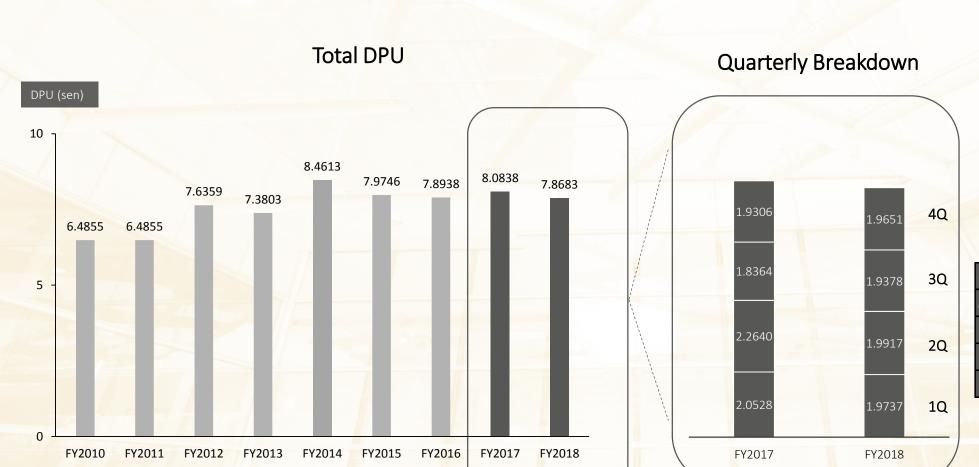
⁽¹⁾ Increased due to the acquisition of The Majestic Hotel Kuala Lumpur on 3 November 2017.

⁽²⁾ Increased due to the acquisition of The Majestic Hotel Kuala Lumpur on 3 November 2017, after netting off the effect of foreign currency translation on borrowings denominated in Australian Dollar.

⁽³⁾ After total income distribution of RM134.1 million in respect of FY2018.

DPU **PERFORMANCE**

YTL HOSPITALITY REIT



	Total Distributions*				
	FY2017	FY2018			
Cumulative	122.7	134.1			
4Q	32.9	33.5			
3Q	31.3	33.0			
2Q	31.3	33.9			
1Q	27.2	33.6			

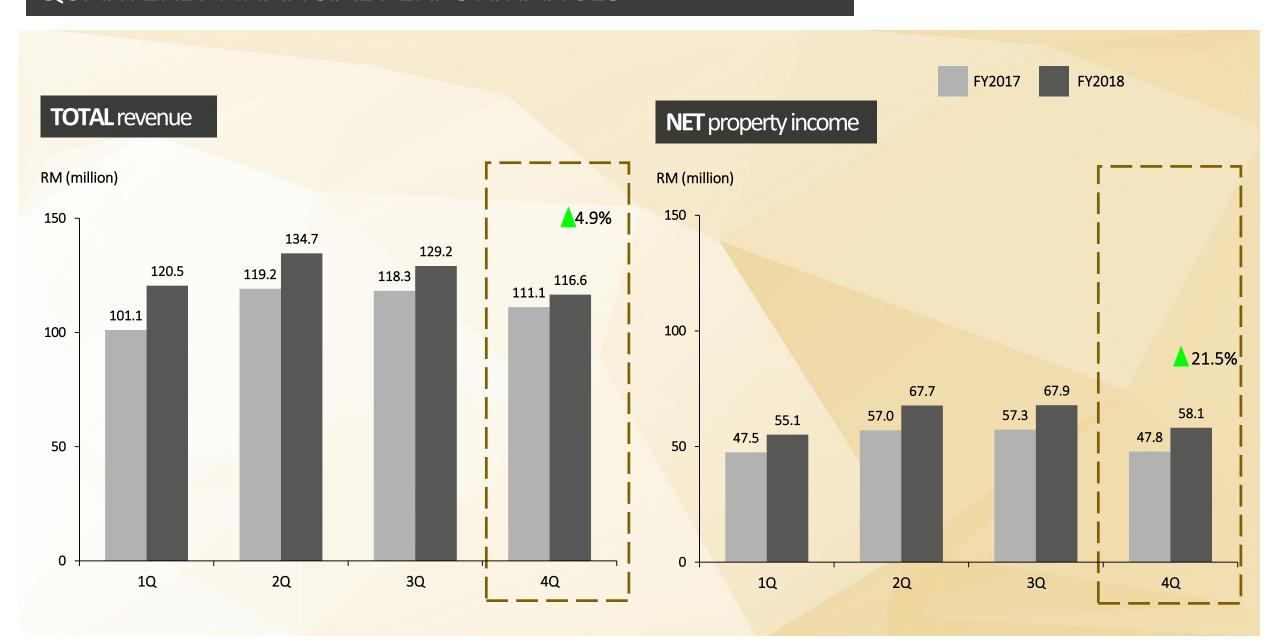
* In RM million

- 1. YTL Hospitality REIT started paying quarterly distributions commencing the financial year ended 30 June 2014.
- 2. DPUs subsequent to the issuance of 380,000,000 new placement units on 16 December 2016 are based on the increased number of units in issue.

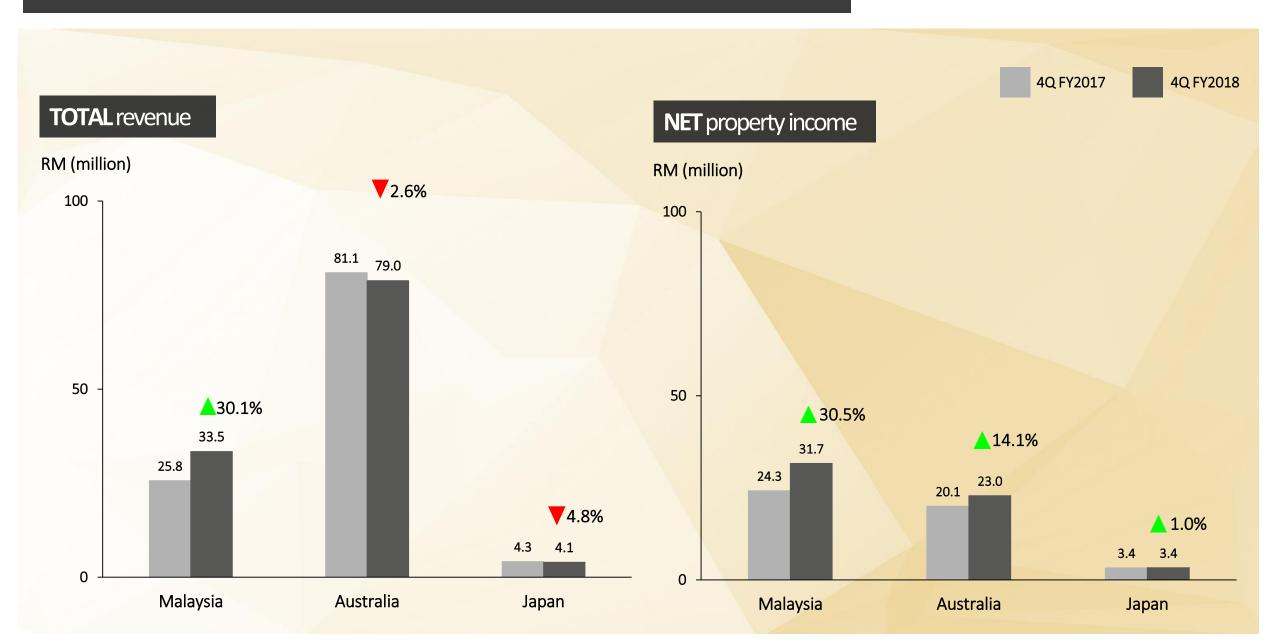
REVALUATION SURPLUS OF **RM347 million IN APR 2018**

				RM (million)	
	RM (million)	JAPANESE property	+ RM31.6 mil	288	
	256	- Hilton Niseko Village			
	1,662	AUSTRALIAN properties - Sydney Harbour Marriott - Brisbane Marriott - Melbourne Marriott	+ RM280.7 mil (RM5.2 mil) + RM8.0 mil	1,946	
	2,048 Total : 3,966	MALAYSIAN properties JW Marriott Hotel Kuala Lumpur The Ritz-Carlton, Kuala Lumpur - Suite Wing The Ritz-Carlton, Kuala Lumpur - Hotel Wing Vistana Penang Bukit Jambul Vistana Kuala Lumpur Titiwangsa Vistana Kuantan City Centre Pangkor Laut Resort Tanjong Jara Resort Cameron Highlands Resort The Majestic Hotel Kuala Lumpur	+ RM13.0 mil + RM5.0 mil + RM2.0 mil + RM1.0 mil + RM7.7 mil - + RM0.9 mil + RM0.9 mil - + RM0.8 mil	2,079 Total : 4,313	
-	Prior to revaluation			After revaluation	

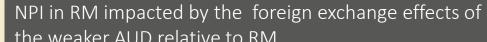
QUARTERLY FINANCIAL PERFORMANCES

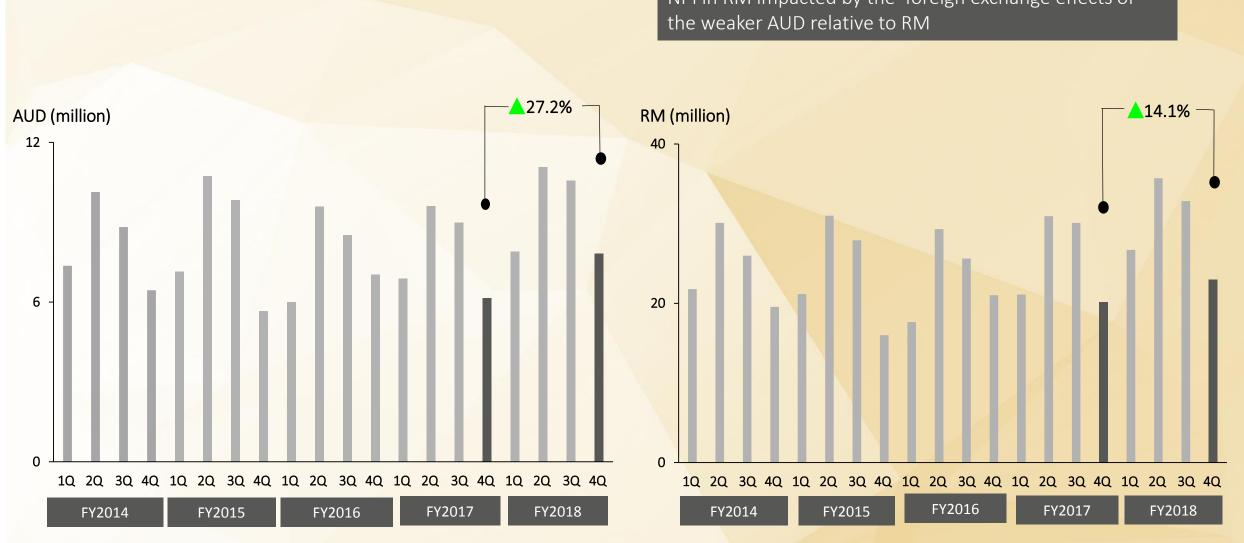


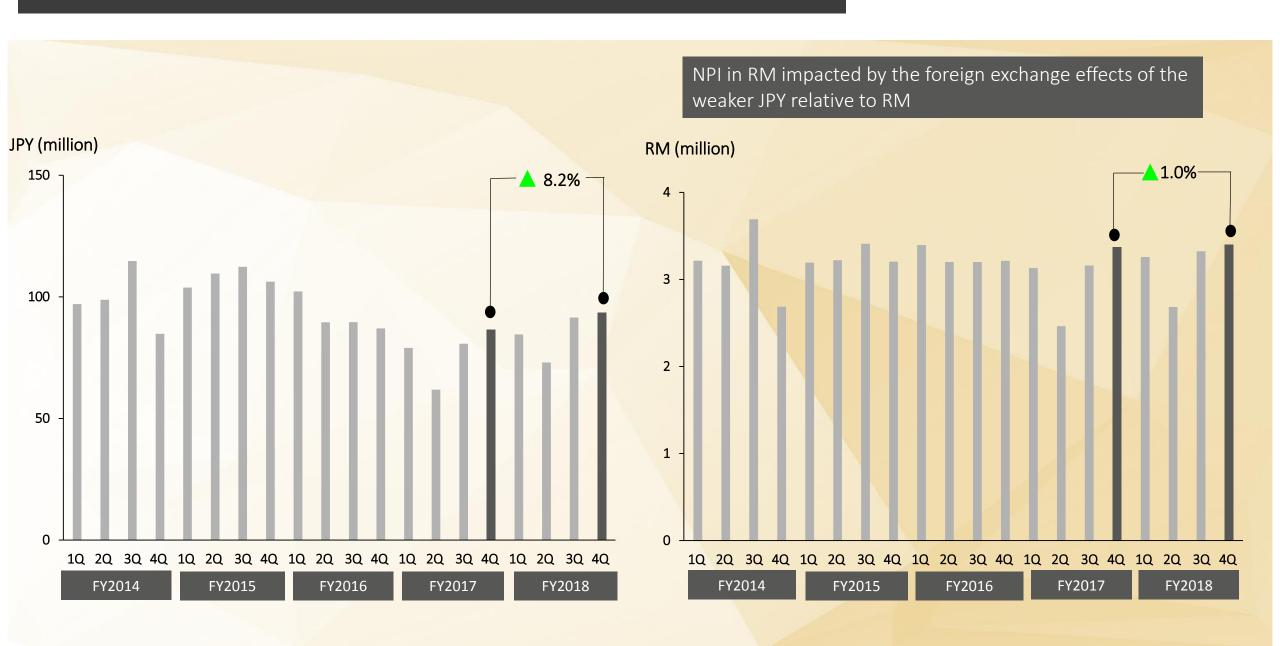
QUARTERLY FINANCIAL PERFORMANCES BY COUNTRY



NPI FOR AUSTRALIA IN **AUD AND RM**

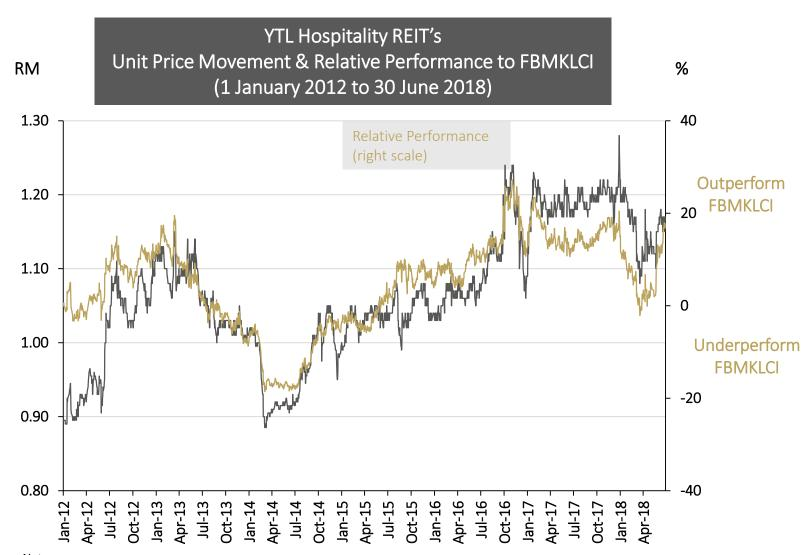






UNIT PRICE PERFORMANCE

YTL HOSPITALITY REIT



RM1.17
RM1,994 mil
1,704,388,889
757.5

Source: Bloomberg

- (1) As at 29 June 2018.
- (2) For the quarter ended 30 June 2018.

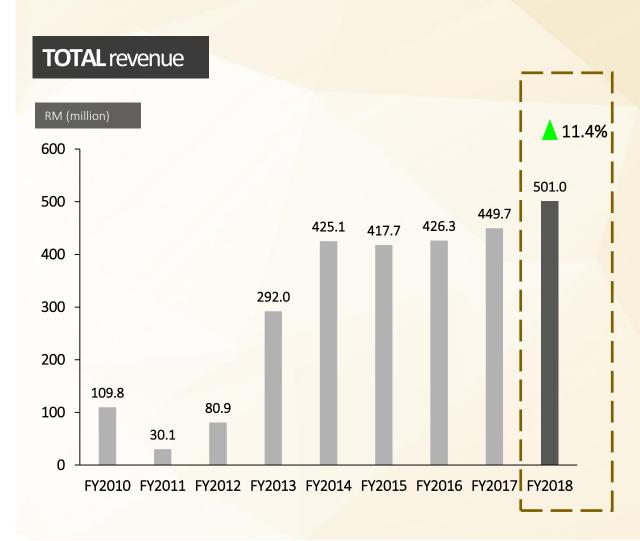


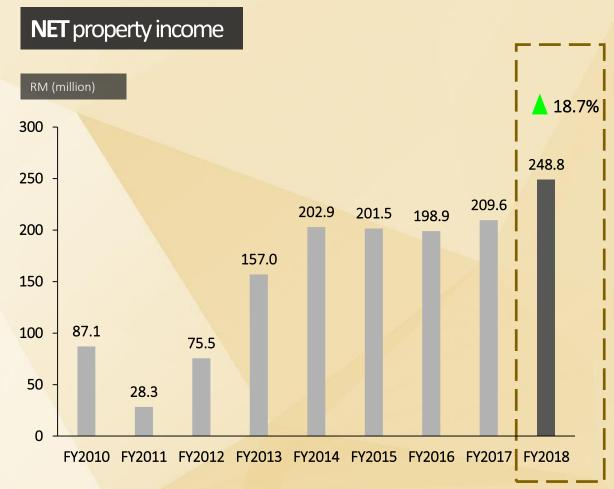
1 July - 30 June	FY2018	FY2017	Change
Total Revenue	501.0	449.7	+ 11.4%
- Hotel Revenue (Management Contracts)	359.9	332.7	+8.2%
- Lease Rental (Master Leases)	141.0	116.9	+ 20.6%
Net Property Income (NPI)	248.8	209.6	+ 18.7%
- Management Contracts	118.2	102.3	+ 15.6%
- Master Leases	130.6	107.4	+ 21.7%
Income available for distribution	134.1	<mark>122.7</mark>	+ 9.3%
Income distribution	134.1	12 <mark>2.7</mark>	+ 9.3%
- from current year	134.1	122.7	+9.3%
Distribution per unit (DPU) (sen)	7.8683	8.0838 ⁰	(2.7%) (2)
Payout ratio (%)	100.0	100.0	0.00

⁽¹⁾ Consists of interim and advance income distribution of 3.9709 sen per unit based on the number of units in issue of 1,324,388,889 units and 4.1129 sen per unit based on the number of units in issue of 1,704,388,889 units, subsequent to the issuance of 380,000,000 new placement units in December 2016 ("Private Placement").

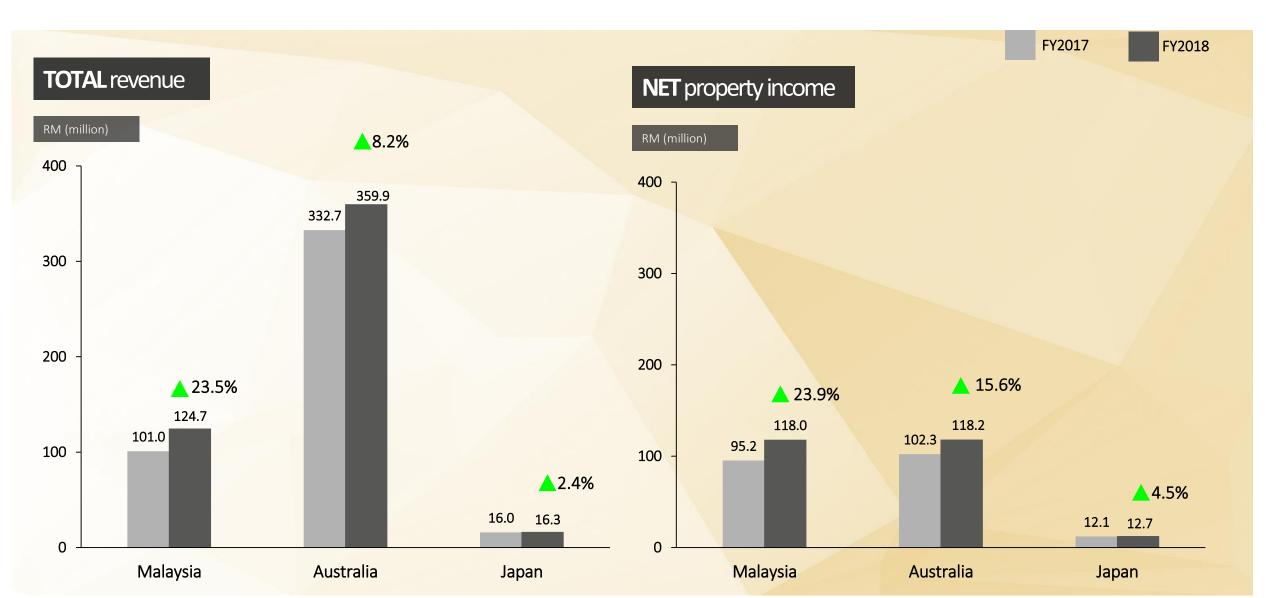
⁽²⁾ However, total income distributed increased by 9.3%.

YEARLY FINANCIAL PERFORMANCES



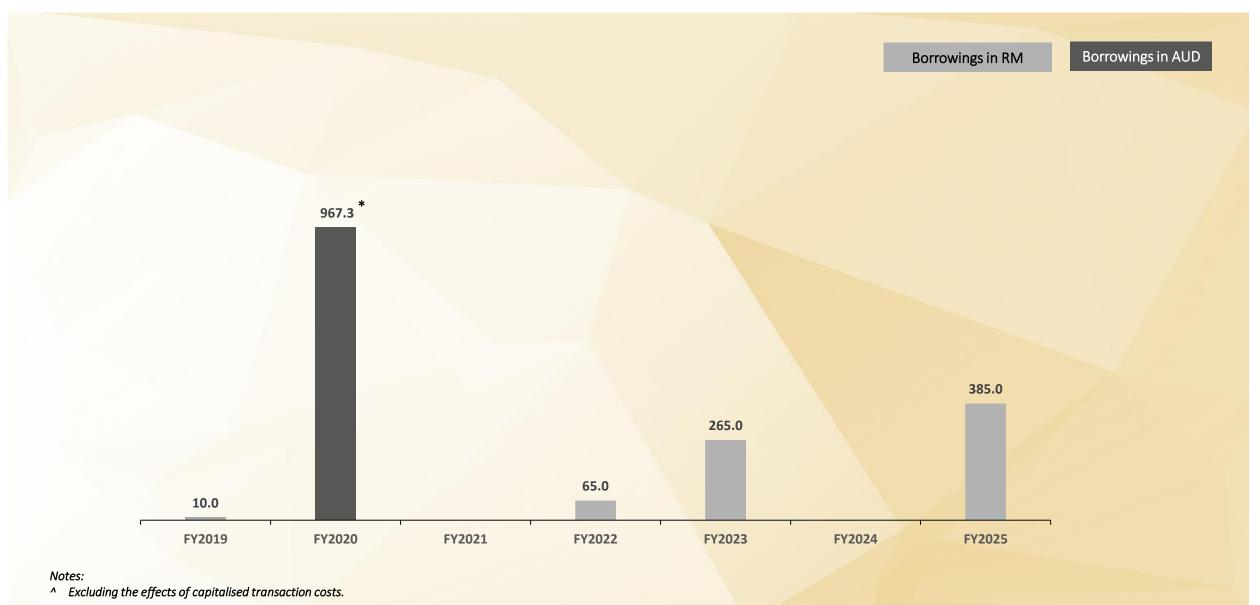


FINANCIAL PERFORMANCES BY COUNTRY



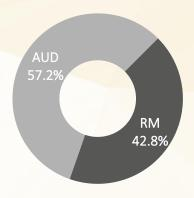


DEBT^ MATURITY PROFILE

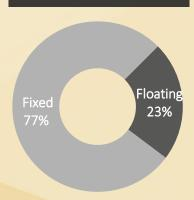


^{*} RM equivalent based on the exchange rate of A\$1.00: RM2.9810 as at 29 June 2018.

CURRENCY



INTEREST RATE

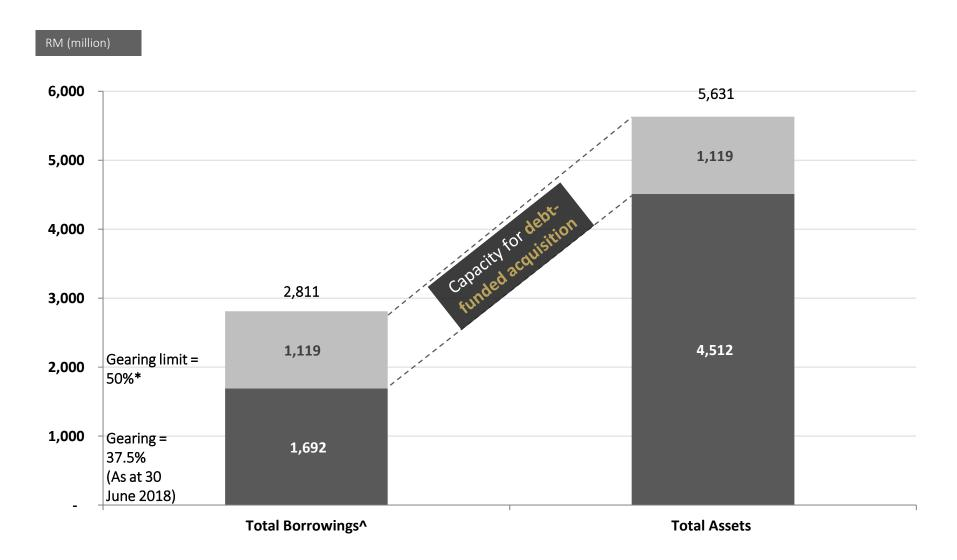


31 March 2018

	30 Julie 2016	31 March 2016	Change
Borrowings (RM'000)	1,692,300	1,683,262	+ 0.5%
Total Asset Value (RM'000)	4,511,655	4,175,267	+ 8.1%
Gearing (%)	37.5%	40.3%	(2.8 pp)
Average Interest Rates (%) *			
- Borrowings in Ringgit Malaysia	5.0%	4.9%	+ 0.1 pp
- Borrowings in Australian Dollar@	4.5%	4.6%	(0.1 pp)
Interest Cover *#	2.8 x	3.2 x	-0.4 x

30 June 2018

- * For the respective Quarter.
- Excluding the effects of capitalised transaction costs.
- # Computed as NPI / Finance Cost
- [®] The interest rate is hedged and fixed at the effective rate of 4.68% with effect from 29 December 2017.

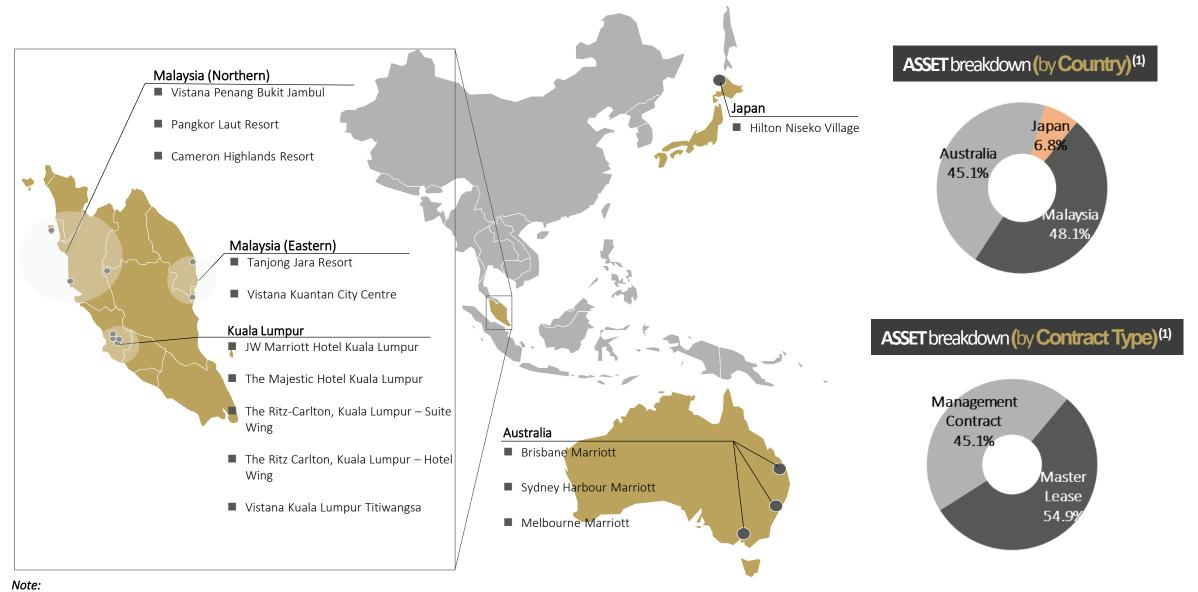


- Excluding the effects of capitalised transaction costs.
- * Leverage limit reduced to 50% under new regulatory guidelines, previous limit of 60% no longer applicable



LUXURY HOTELS & SERVICED RESIDENCES IN **3 COUNTRIES**

YTL HOSPITALITY REIT



(1) Based on investment properties and property, plant & equipment as at 30 June 2018.

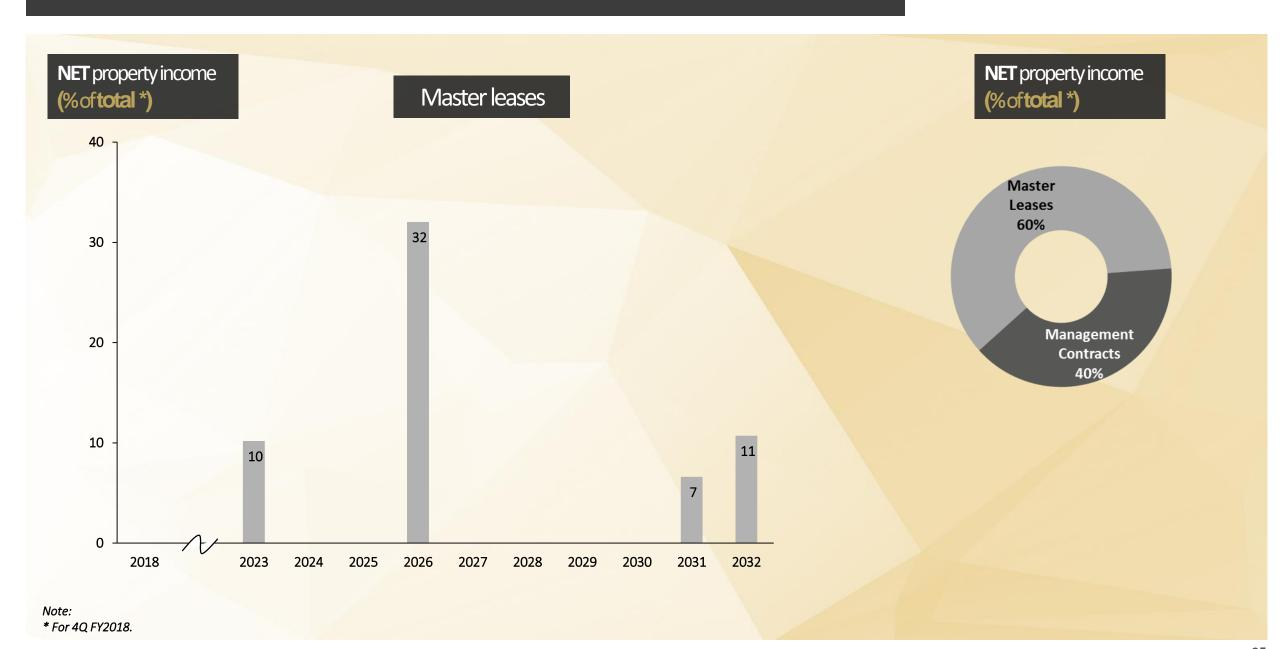
Proporty	No. of	Year	Purchase Price	Annual Lease Rental ⁽¹⁾	Valuatio	n (million)	Changes since
Property	Rooms	Acquired	(million)	(RM million)	FY2017	FY2018 ⁽²⁾	acquisition
Malaysia			RM		RM	RM	
JW Marriott Hotel Kuala Lumpur	578	2005	331.0	25.69	411.0	424.0	+28.1%
The Ritz-Carlton, Kuala Lumpur -							
Suite Wing	114	2007 & 2011	198.0	16.38	301.0	306.0	+54.5%
The Ritz-Carlton, Kuala Lumpur -							
Hotel Wing	251	2011	250.0	21.63	341.0	343.0	+37.2%
Vistana Penang Bukit Jambul	427	2011	100.0	8.61	117.0	118.0	+18.0%
Vistana Kuala Lumpur Titiwangsa	364	2011	100.0	8.61	128.3	136.0	+36.0%
Vistana Kuantan City Centre	215	2011	75.0	6.30	88.0	88.0	+17.3%
Pangkor Laut Resort	97	2011	97.0	8.82	116.1	117.0	+20.6%
Tanjong Jara Resort	100	2011	87.0	7.35	101.1	102.0	+17.2%
Cameron Highlands Resort	56	2011	50.0	4.20	60.0	60.0	+20.0%
The Majestic Hotel Kuala Lumpur	300	2017	380.0	26.60	380.0	385.0	+1.3%
Total Malaysia	2,502		1,668.0	134.19	2,043.5	2,079.0	+24.6%
Japan			JPY		JPY	JPY	
Hilton Niseko Village	506	2011	6,000.0	16.32	7,140.0	8,020.0	+33.7%
Australia			AUD		AUD	AUD	
Sydney Harbour Marriott	595	2012	249.0	n.a.	420.0	498.0	+100.0%
Brisbane Marriott	267	2012	113.0	n.a.	85.0	80.0	(29.2%)
Melbourne Marriott	186	2012	53.0	n.a.	78.4	78.4	+47.9%
Total Australia	1,048	20.2	415.0		583.4	656.4	+58.2%
TOTAL	4,056						

(2) As at 30 April 2018.

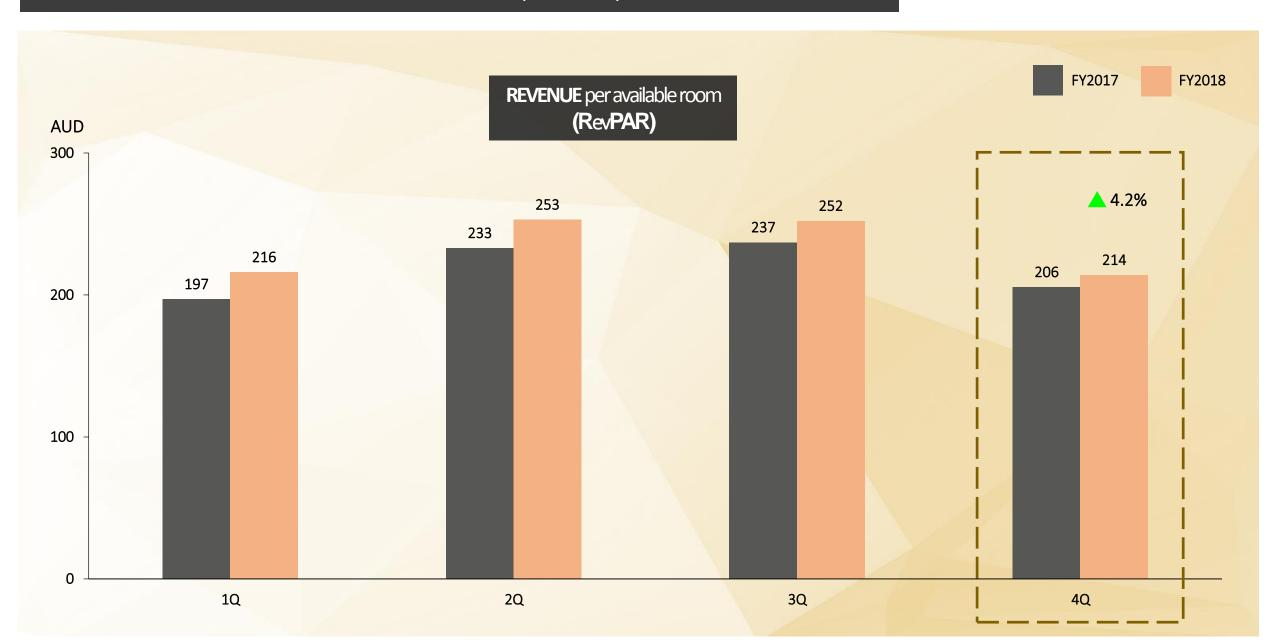
⁽¹⁾ Derived by annualising the applicable monthly rental as at 30 June 2018.

	FY2011	FY2012	FY2013	FY2014	FY2015	FY2016	FY2017	FY2018
Malaysia	Under Master Leases							
Japan	Under Master Lease							
Australia	-	_	83.1% (1)	84.2%	84.4%	86.4%	86.9%	87.8%

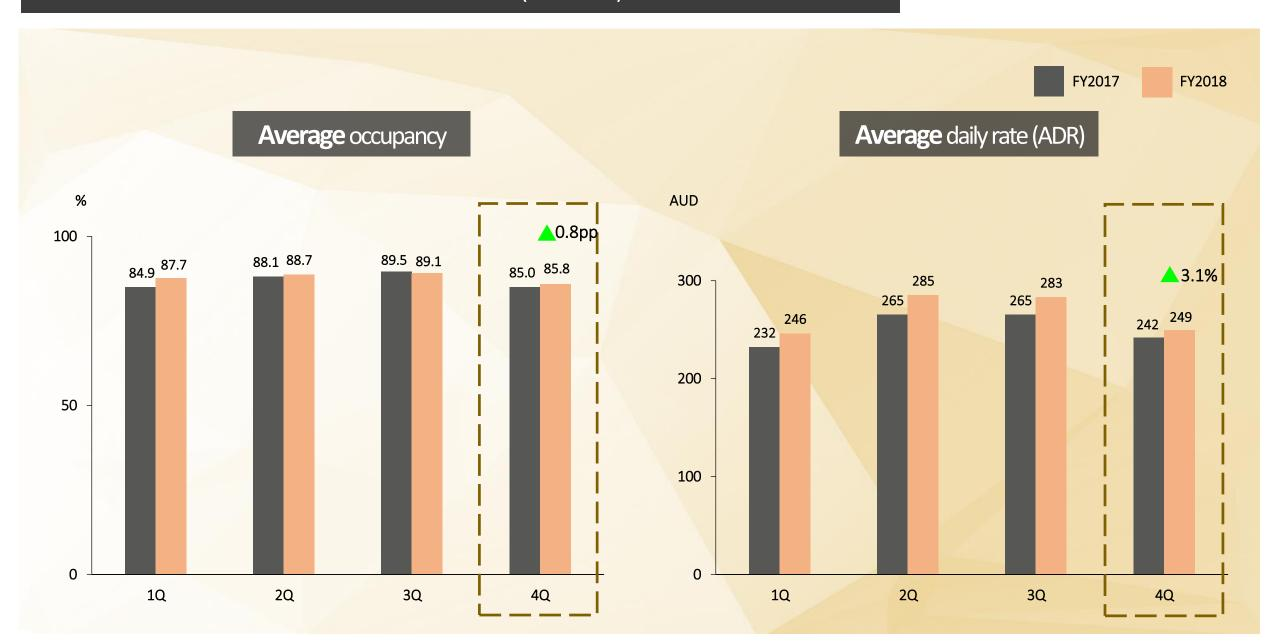
⁽¹⁾ For 1 July 2012 to 30 June 2013 which includes certain pre-acquisition period as the properties were acquired on 29 November 2012.



AUSTRALIA HOTEL PERFORMANCE (1 OF 2)



AUSTRALIA HOTEL PERFORMANCE (2 OF 2)





5

Appendices

JW MARRIOTT HOTEL **KUALA LUMPUR**

YTL HOSPITALITY REIT

Address	No. 183, Jalan Bukit Bintang, 55100 Kuala Lumpur
Description	A 5-star hotel with 578 rooms located on part of an 8-level podium block and entire 24-level tower block of Starhill Gallery together with car park bays located partially at basement 1 and 4 and the entire basement 2, 3 and 5 of JW Marriott Hotel Kuala Lumpur
Tenure	Freehold
Master lease expiry	31 December 2023
Master lease remaining (1)	5 years
Annual rental ⁽²⁾	RM25.69 million
No. of rooms	578
Acquisition date	16 December 2005
Valuation ⁽³⁾	RM424 million



- 1. Lease remaining calculated as at 30 June 2018. There is an option for the lessee to renew the lease upon expiry.
- 2. Derived by annualising the applicable monthly rental as at 30 June 2018.
- 3. As at 30 April 2018.

YTL HOSPITALITY REIT

Address	No. 5, Jalan Sultan Hishamuddin, 50000 Kuala Lumpur
Description	A 5-star hotel comprising Majestic Wing (original historic hotel building) with 47 luxurious suites, Tower Wing with 253 guestrooms and suites, Majestic Ballroom with seating capacity of 1,200 for banquet or 1,500 theatre-style, Contango restaurant with seating capacity of 250, Colonial Cafe with seating capacity of 120, Orchid Conservatory with seating capacity of 15 and 3 levels of basement car park
Tenure	90-year registered lease expiring on 11 May 2091
Master lease expiry	2 November 2032
Master lease remaining (1)	14 years
Annual rental (2)	RM26.6 million
No. of rooms	300
Acquisition date	3 November 2017
Valuation ⁽³⁾	RM385 million



- 1. Lease remaining calculated as at 30 June 2018. There is an option for the lessee to renew the lease upon expiry.
- 2. Derived by annualising the applicable monthly rental as at 30 June 2018.
- 3. As at 30 April 2018.

THE RITZ-CARLTON, **KUALA LUMPUR – SUITE WING ***

YTL HOSPITALITY REIT

Address	No. 168, Jalan Imbi, 55100 Kuala Lumpur
Description	Parcel 1: 60 units of hotel suites, 4 levels of commercial podium, 1 level of facilities deck and 2 levels of basement car parks Parcel 2: 50 units of hotel suites, 4 units of penthouses and 1 level of basement car park
Tenure	Freehold
Master lease expiry	30 June 2031
Master lease remaining (1)	13 years
Annual rental ⁽²⁾	RM16.38 million
No. of rooms	114
Acquisition date	16 May 2007 & 15 November 2011
Valuation (3)	Parcel 1: RM207 million Parcel 2: RM99 million



- 1. Lease remaining calculated as at 30 June 2018. There is an option for the lessee to renew the lease upon expiry.
- 2. Derived by annualising the applicable monthly rental as at 30 June 2018.
- 3. As at 30 April 2018.
- * Previously known as The Residences at The Ritz-Carlton, Kuala Lumpur.

THE RITZ-CARLTON, **KUALA LUMPUR – HOTEL WING ***

YTL HOSPITALITY REIT

Address	No. 168, Jalan Imbi, 55100 Kuala Lumpur
Description	22-storey 5-star hotel building comprising 251 rooms with 4-storey basement car parks
Tenure	Freehold
Master lease expiry	14 November 2026
Master lease remaining (1)	8 years
Annual rental (2)	RM21.63 million
No. of rooms	251
Acquisition date	15 November 2011
Valuation ⁽³⁾	RM343 million



- 1. Lease remaining calculated as at 30 June 2018. There is an option for the lessee to renew the lease upon expiry.
- 2. Derived by annualising the applicable monthly rental as at 30 June 2018.
- 3. As at 30 April 2018.
- * Previously known as The Ritz-Carlton, Kuala Lumpur.

VISTANA **KUALA LUMPUR TITIWANGSA**

YTL HOSPITALITY REIT

Address	No. 9, Jalan Lumut, Off Jalan Ipoh, 50400 Kuala Lumpur
Description	17-storey hotel building with 364 rooms and 2-storey basement car parks
Tenure	Freehold
Master lease expiry	14 November 2026
Master lease remaining (1)	8 years
Annual rental ⁽²⁾	RM8.61 million
No. of rooms	364
Acquisition date	15 November 2011
Valuation (3)	RM136 million



- 1. Lease remaining calculated as at 30 June 2018. There is an option for the lessee to renew the lease upon expiry.
- 2. Derived by annualising the applicable monthly rental as at 30 June 2018.
- 3. As at 30 April 2018.

VISTANA PENANG **BUKIT JAMBUL**

YTL HOSPITALITY REIT

Address	No. 213, Jalan Bukit Gambier, Bukit Jambul, 11950 Pulau Pinang
Description	17-storey Hotel Wing with 238 hotel rooms and 26-storey Suite Wing with 189 hotel suites with an annexed 3-storey podium
Tenure	99-year leasehold expiring on 27 October 2094
Master lease expiry	14 November 2026
Master lease remaining (1)	8 years
Annual rental ⁽²⁾	RM8.61 million
No. of rooms	427
Acquisition date	15 November 2011
Valuation ⁽³⁾	RM118 million



- 1. Lease remaining calculated as at 30 June 2018. There is an option for the lessee to renew the lease upon expiry.
- 2. Derived by annualising the applicable monthly rental as at 30 June 2018.
- 3. As at 30 April 2018.

Address	Jalan Teluk Sisek, 25000 Kuantan, Pahang
Description	8-storey hotel building with 215 rooms
Tenure	99-year leasehold expiring on 11 July 2092
Master lease expiry	14 November 2026
Master lease remaining (1)	8 years
Annual rental (2)	RM6.30 million
No. of rooms	215
Acquisition date	15 November 2011
Valuation ⁽³⁾	RM88 million



- 1. Lease remaining calculated as at 30 June 2018. There is an option for the lessee to renew the lease upon expiry.
- 2. Derived by annualising the applicable monthly rental as at 30 June 2018.
- 3. As at 30 April 2018.

Autoria	Pangkor Laut Island, 32200 Lumut, Perak
Address	Darul Ridzuan
	36 units of Garden Villas, 52 units of Hill
Description	Villas, 8 units of Beach Villas and 1 unit of
Description	Payarotti Suite
Tenure	99-year registered lease expiring on 21 May
	2095
Master lease expiry	14 November 2026
Widster rease expiry	T November 2020
Master lease remaining (1)	8 years
ividstel lease leffidiffilig '-'	o years
A = = = = (2)	DN40 02 m:llion
Annual rental ⁽²⁾	RM8.82 million
	0.7
No. of rooms	97
Acquisition date	15 November 2011
(2)	
Valuation ⁽³⁾	RM117 million



- 1. Lease remaining calculated as at 30 June 2018. There is an option for the lessee to renew the lease upon expiry.
- 2. Derived by annualising the applicable monthly rental as at 30 June 2018.
- 3. As at 30 April 2018.

Address	Batu 8, Off Jalan Dungun, 23000 Dungun, Terengganu Darul Iman
Description	Small luxury boutique resort with 100 rooms
Tenure	60-year leasehold expiring on 4 December 2067
Master lease expiry	14 November 2026
Master lease remaining (1)	8 years
Annual rental (2)	RM7.35 million
No. of rooms	100
Acquisition date	15 November 2011
Valuation (3)	RM102 million



- 1. Lease remaining calculated as at 30 June 2018. There is an option for the lessee to renew the lease upon expiry.
- 2. Derived by annualising the applicable monthly rental as at 30 June 2018.
- 3. As at 30 April 2018.

Address	By the Golf Course, 39000 Tanah Rata, Cameron Highlands, Pahang Darul Makmur
Description	3-storey luxury resort with a 2-storey spa village block with 56 rooms and suites and a single storey building
Tenure	99-year leasehold expiring on 9 December 2108
Master lease expiry	14 November 2026
Master lease remaining (1)	8 years
Annual rental (2)	RM4.2 million
No. of rooms	56
Acquisition date	15 November 2011
Valuation ⁽³⁾	RM60 million



- 1. Lease remaining calculated as at 30 June 2018. There is an option for the lessee to renew the lease upon expiry.
- 2. Derived by annualising the applicable monthly rental as at 30 June 2018.
- 3. As at 30 April 2018.

Address	Aza-Soga, Niseko-cho, Abuta-gun, Hokkaido
Description	16-storey hotel building with 1-storey of basement comprising 506 rooms
Tenure	Freehold
Master lease expiry	21 December 2026
Master lease remaining (1)	8 years
Annual rental ⁽²⁾	RM16.32 million
No. of rooms	506
Acquisition date	22 December 2011
Valuation (3, 4)	JPY8,020 million (RM292.6 million)



- 1. Lease remaining calculated as at 30 June 2018. There is an option for the lessee to renew the lease upon expiry.
- 2. Derived by annualising the applicable monthly rental as at 30 June 2018.
- 3. As at 30 April 2018.
- 4. RM equivalent based on the exchange rate of JPY100:RM3.6486 as at 29 June 2018.

Address	30 Pitt Street, Sydney, New South Wales
Description	33-storey hotel building with central atrium comprising 595 rooms including 3 levels of basement with car parking bays
Tenure	Freehold
No. of rooms	595
Acquisition date	29 November 2012
Valuation (1, 2)	AUD498 million (RM1,484.5 million)



- 1. As at 30 April 2018.
- 2. RM equivalent based on the exchange rate of A\$1.00:RM2.9810 as at 29 June 2018.

Address	515 Queen Street, Brisbane, Queensland
Description	28-storey hotel building comprising 267 rooms with 3 levels of basement with car parking bays
Tenure	Freehold
No. of rooms	267
Acquisition date	29 November 2012
Valuation (1, 2)	AUD80 million (RM238.5 million)



- 1. As at 30 April 2018.
- 2. RM equivalent based on the exchange rate of A\$1.00:RM2.9810 as at 29 June 2018.

Address	Corner Exhibition and Lonsdale Streets, Melbourne, Victoria
Description	16-storey hotel building comprising 186 rooms with 5 split levels of car park
Tenure	Freehold
No. of rooms	186
Acquisition date	29 November 2012
Valuation (1, 2)	AUD78.4 million (RM233.7 million)



- 1. As at 30 April 2018.
- 2. RM equivalent based on the exchange rate of A\$1.00:RM2.9810 as at 29 June 2018.

DISCLAIMER

This presentation shall be read in conjunction with YTL Hospitality REIT's interim financial report for the quarter ended 30 June 2018, a copy of which is available on www.bursamalaysia.com and www.ytlhospitalityreit.com.

This presentation is for information purposes only and does not constitute an offer, invitation, solicitation or advertisement with respect to the purchase or sale or subscription of any units or securities of YTL Hospitality REIT and no part of it shall form the basis of, or be relied on in connection with, any contract, commitment, credit evaluation or investment decision whatsoever or any recommendation to subscribe, sell or purchase any units or securities of YTL Hospitality REIT. Each interested party should make its own independent assessment and obtain its own independent legal or other advice thereon.

This presentation may not be used for any purpose, may not be distributed to or disclosed to or filed with any other person including any government or regulatory authority, and may not be reproduced in any form, in whole or in part.

This presentation is not intended for distribution, publication or use in the United States or any other countries or jurisdiction prohibited or restricted by its applicable laws. Neither this document nor any part or copy of it may be taken or transmitted into the United States or distributed, directly or indirectly, in the United States.

This presentation may contain forward looking statements which are subject to changes due to a number of risks, uncertainties and assumptions. Representative examples of these factors include (without limitation) general industry and economic conditions, interest rate trends, cost of capital and capital availability including availability of financing in the amounts and on the terms necessary to support future business, availability of real estate properties, competition from other companies/entities, changes in operating expenses including employee wages, benefits and training and property expenses and regulatory and public policy changes. These forward looking statements are based on estimates and assumptions of the management's current view of future events and these forward looking statements speak only as at the date of which they are made. None of YTL Hospitality REIT, its trustee, its manager, any of its or their respective agents, employees or advisors intends or has any duty or obligation to supplement, amend, update or revise any forward looking statement contained herein to reflect any changes in circumstances, conditions, events or expectations upon which any such forward looking statement is based. Past performance is not necessarily indicative of its future performance. Nothing in this presentation is, or should be relied on, as a promise or representation as to the future.

Neither YTL Hospitality REIT, its trustee, its manager, any of its or their respective agents, employees or advisors accept any liability or responsibility for the accuracy or reliability or completeness of, nor makes nor will make any representation or warranty, express or implied, with respect to, the information contained in this presentation or on which this presentation is based.

Any discrepancy between the individual amounts and the total thereof in this document is due to rounding.

PINTAR PROJEK SDN BHD

314009-W

Manager of YTL Hospitality REIT

11th Floor Yeoh Tiong Lay Plaza 55 Jalan Bukit Bintang 55100 Kuala Lumpur Malaysia

Tel: 603 2117 0088

603 2142 6633 Fax: 603 2141 2703

Email: ir@ytlhospitalityreit.com www.ytlhospitalityreit.com