













First Quarter FY2017 Financial Results

17 November 2016

KEY HIGHLIGHTS – 1Q FY2017

YTL HOSPITALITY REIT

FINANCIAL

HIGHLIGHTS

- Income available for distribution of RM28.9 million, +6.3% q-o-q
- 2.0528 sen distribution per unit ("DPU") declared for 1Q FY2017, +7.1% q-o-q

CAPITAL

MANAGEMENT

- Average interest rates for the quarter
 Borrowings in Ringgit Malaysia : 4.8%
 - Borrowings in Australian Dollar : 4.6%
- Debt headroom of ~RM1,400 million for acquisitions

PORTFOLIO

MANAGEMENT

- Refurbishment works at Sydney Harbour Marriott
 - On-going
- Properties in Malaysia and Japan under master leases
- 1Q FY2017 average occupancy rate for properties in Australia: 84.9%
- 1Q FY2017 RevPAR for properties in Australia at AUD197,0.7% higher as compared to 1Q FY2016



Financial performances 1Q FY2017

Pangkor Laut Resort Perak Darul Ridzuan, Malaysia

FINANCIAL PERFORMANCE: **1Q FY2017**

YTL HOSPITALITY REIT

1 July - 30 September	1Q FY2017	1Q FY2016	Change
Total Revenue	101.1	97.4	+ 3.8%
- Hotel Revenue (Management Contracts)	72.5	68.9	+ 5.3%
- Lease Rental (Master Leases)	28.6	28.6	+ 0.1%
Net Property Income (NPI)	47.5	44.2	+ 7.5%
- Management Contracts	21.1	17.6	+ 19.6% ⁽²⁾
- Master Leases	26.4	26.5	(0.5%)
Income available for distribution	2 <mark>8.9</mark>	27.2	+ 6.3%
Income distribution	27.2	25.4	+ 7.1%
- from current quarter	27.2	25.4	+ 7.1%
Distribution per unit (DPU) (sen)	2.0528	1.9175	+ 7.1%
Payout ratio (%)	94.0	93.3	+ 0.7 pp*

* pp = change in percentage points

(1) The increase was mainly due to the appreciation of the Australian Dollar during the current quarter.

(2) The increase was mainly due to cost saving initiatives carried out at the Australian Properties and the appreciation of the Australian Dollar during the current quarter.

All figures in RM million unless indicated otherwise.

STATEMENT OF **FINANCIAL POSITION**

YTL HOSPITALITY REIT

RM ('000)	As at 30 September 2016 (Unaudited)	As at 30 June 2016 (Audited)	Change
Investment properties	1,854,588	1,843,183	+0.6%
Property, plant and equipment	1,703,012	1,623,328	+4.9% ⁽¹⁾
Cash & cash equivalents	120,382	119,563	+0.7%
Other assets	36,027	35,844	+0.5%
Total Assets	3,714,009	3,621,918	+ 2.5%
Borrowings	1,650,089	1,598,976	+ 3.2% ⁽²⁾
Other liabilities	106,051	100,539	+5.5%
Total Liabilities	1,756,140	1 <mark>,699,515</mark>	+ 3.3%
Net Asset Value (NAV)	1,957,869 ⁽³⁾	1,922,403	+ 1.8%
Number of units in circulation ('000)	1,324,389	1,324,38 <mark>9</mark>	0.0%
NAV per unit (RM)	1.478	1.452	+ 1.8%

Notes:

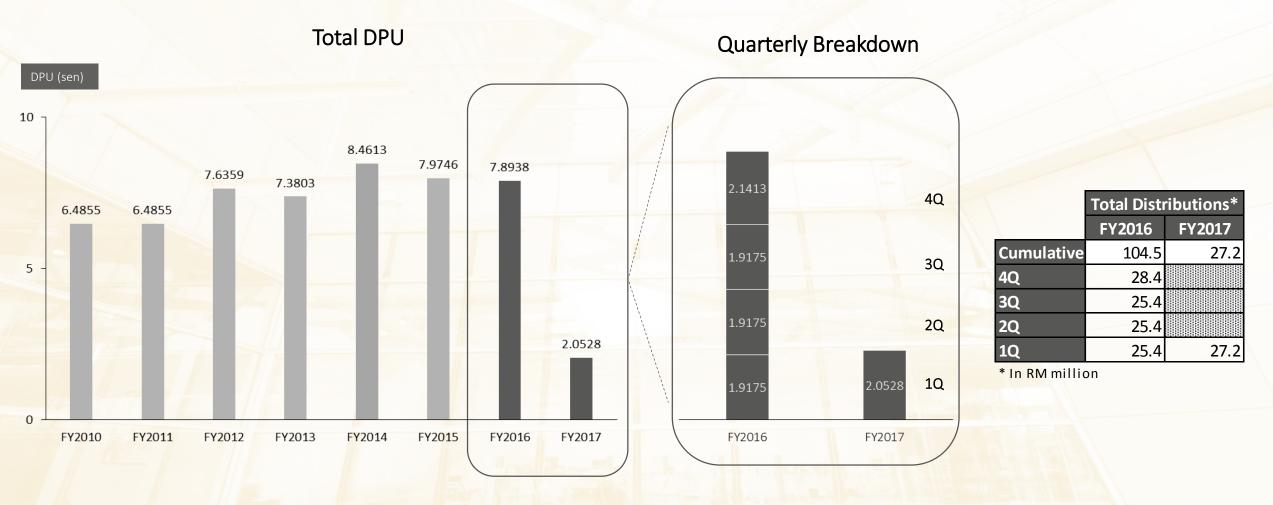
(1) Increased due to the refurbishment of Sydney Harbour Marriott and the appreciation of the Australian Dollar during the current quarter.

(2) Increased due to term loan drawndown for the refurbishment of Sydney Harbour Marriott and the appreciation of the Australian Dollar during the current quarter.

(3) After income distribution of RM27.2 million in respect of 1Q FY2017.

DPU **PERFORMANCE**

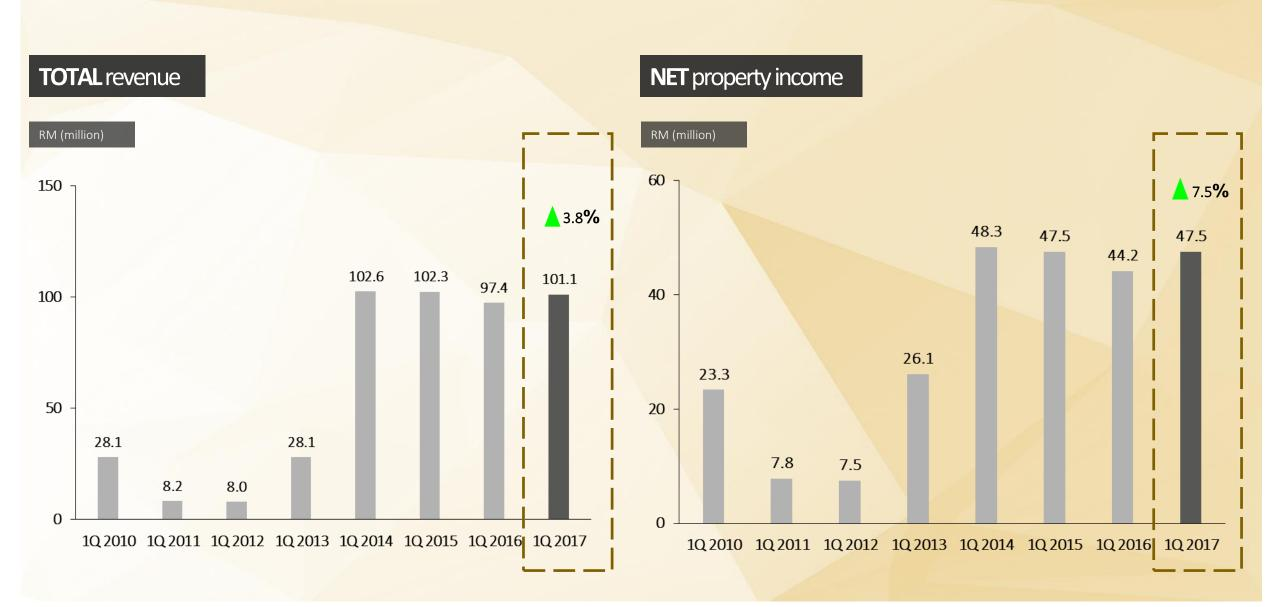
YTL HOSPITALITY REIT



Note: YTL Hospitality REIT started paying quarterly distributions commencing the financial year ended 30 June 2014.

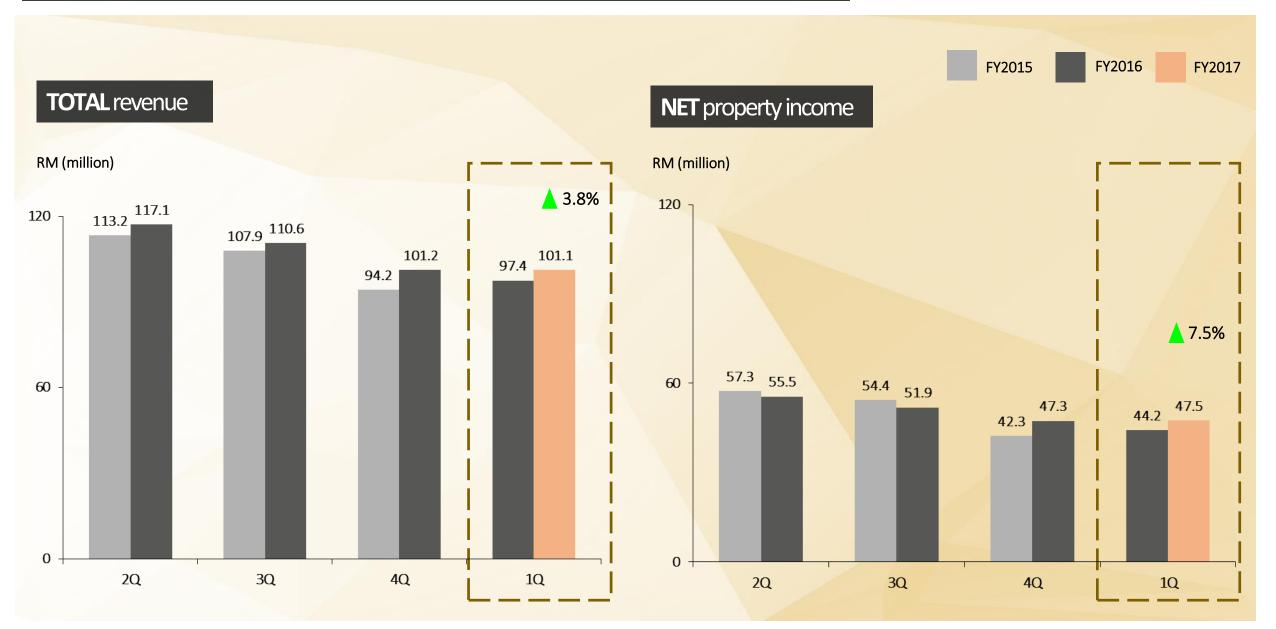
FIRST QUARTER FINANCIAL PERFORMANCES

YTL HOSPITALITY REIT

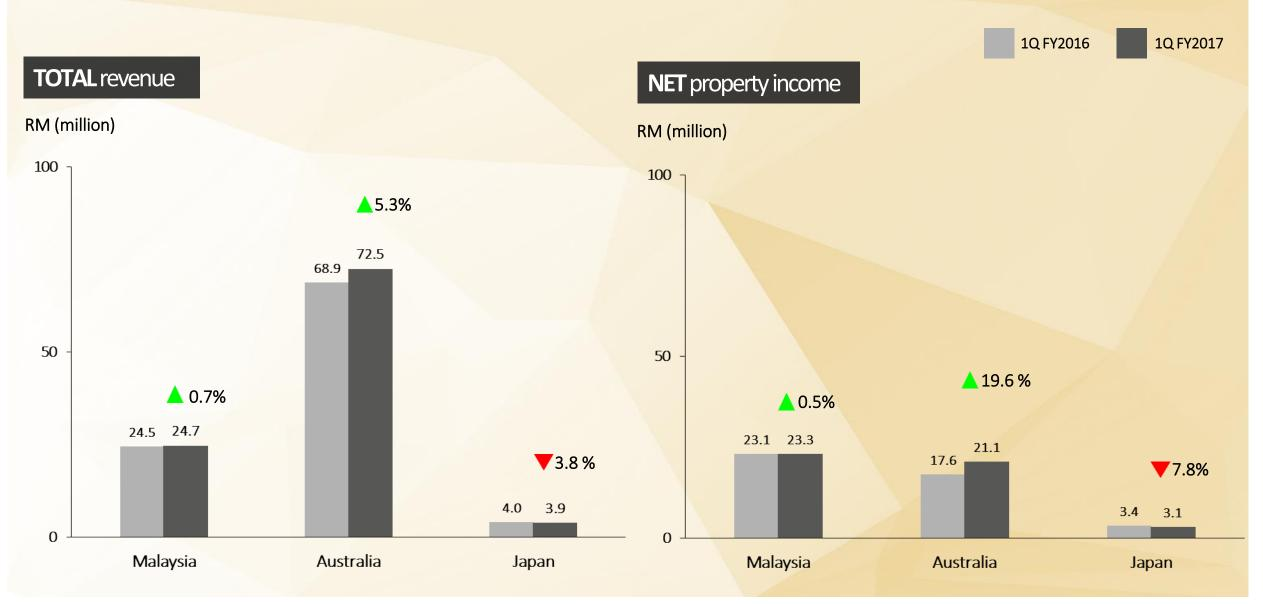


7

QUARTERLY FINANCIAL PERFORMANCES



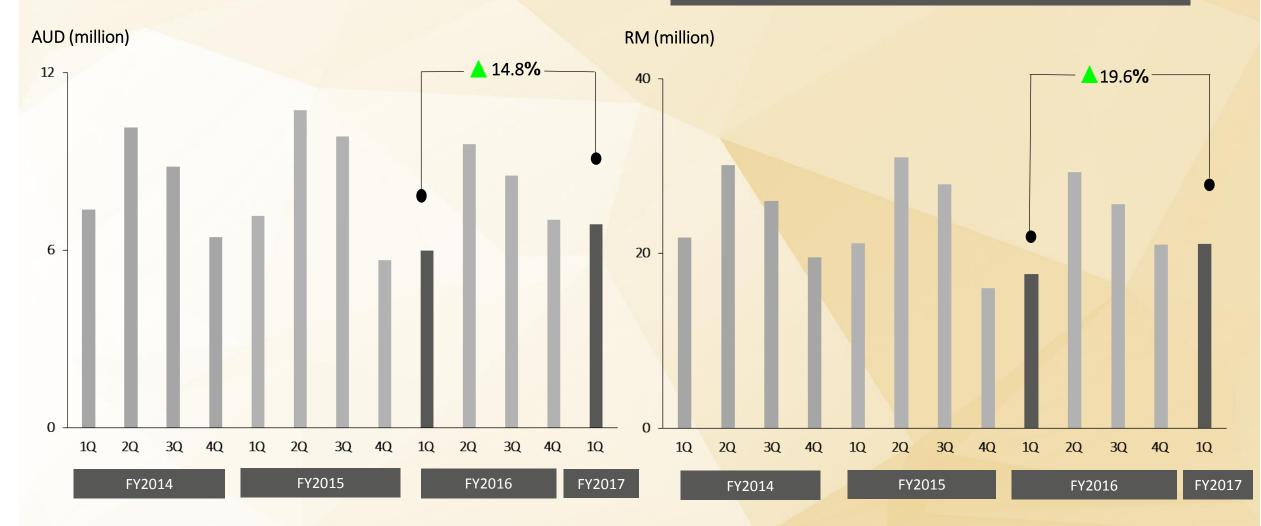
QUARTERLY FINANCIAL PERFORMANCES BY COUNTRY



NPI FOR AUSTRALIA IN AUD AND RM

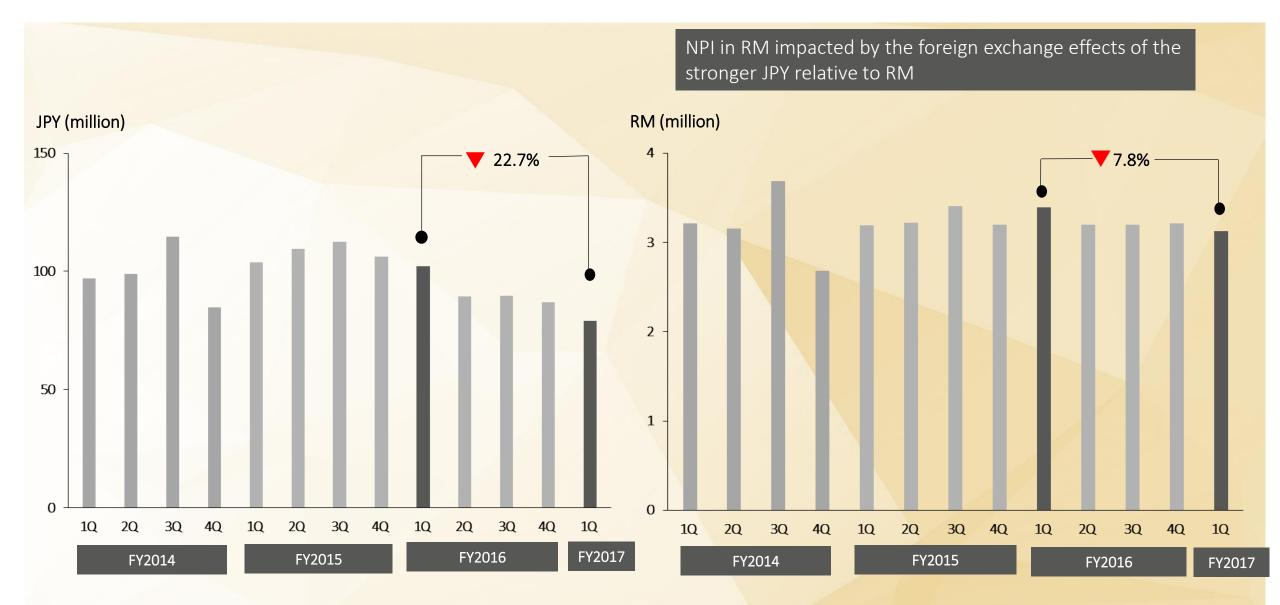
YTL HOSPITALITY REIT

NPI in RM impacted by the foreign exchange effects of the stronger AUD relative to RM



NPI FOR JAPAN IN JPY AND RM

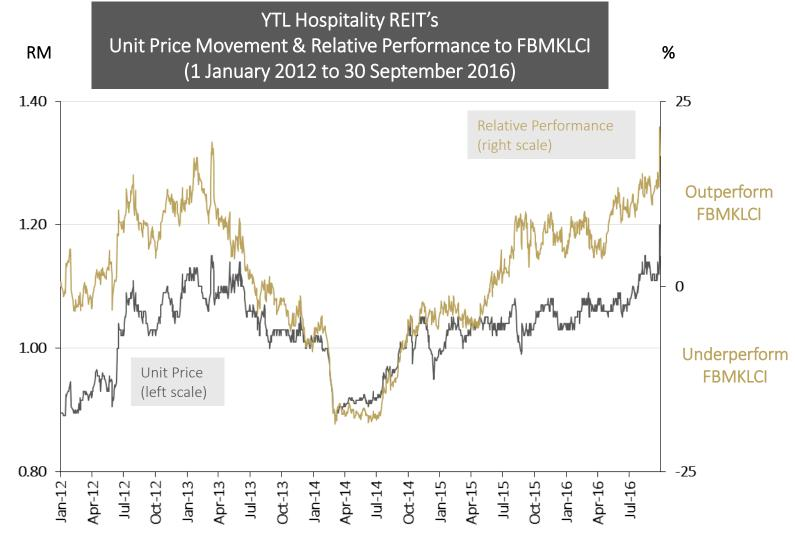
YTL HOSPITALITY REIT



11

UNIT PRICE PERFORMANCE

YTL HOSPITALITY REIT



TRADING STATISTICS	
Closing price ¹	RM1.15
Market Cap (RM) ¹	RM1,523 mil
Units issued ¹	1,324,388,889
Average daily traded volume for 1Q FY2017 ('000 units) ²	497.6

Source: Bloomberg

Notes:

1. As at 30 September 2016.

2. For the quarter ended 30 September 2016.

2

Capital management

Tanjong Jara Resort, Terengganu, Malaysia

DEBT^ MATURITY PROFILE

YTL HOSPITALITY REIT



^ Excluding the effects of capitalised transaction costs.

* RM equivalent based on the exchange rate of A\$1.00: RM3.1632 as at 30 September 2016.

DEBT^ PROFILE AS AT **30 SEPTEMBER 2016**

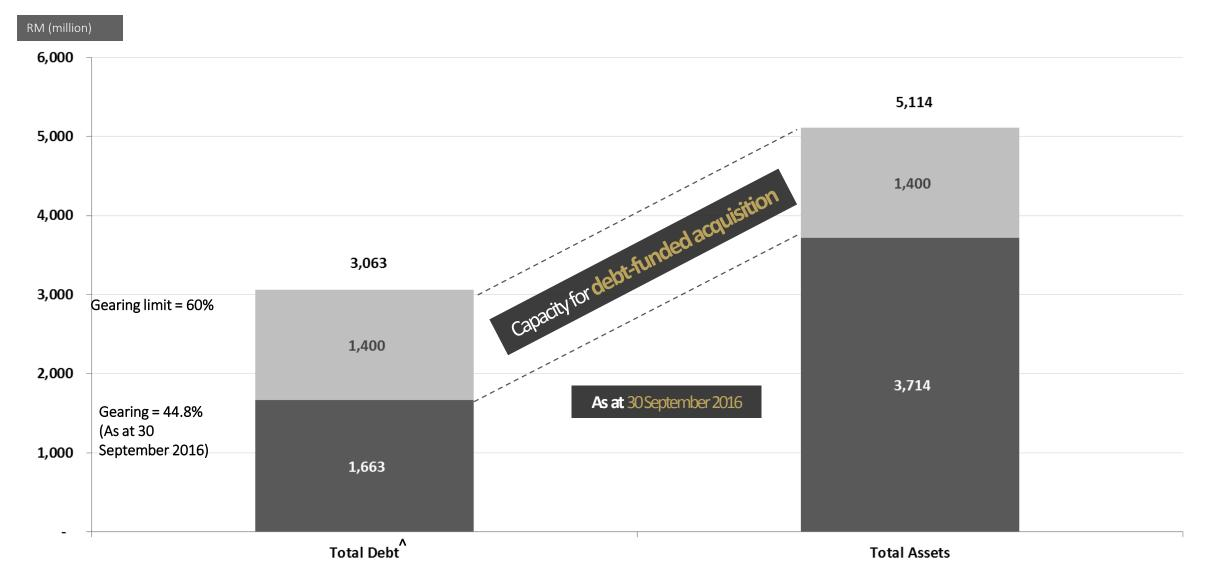
YTL HOSPITALITY REIT



	30 September 2016	30 June 2016	Change
Borrowings (RM'000)	1,663,148	1,613,734	+ 3.1%
Total Asset Value (RM'000)	3,714,009	3,621,918	+ 2.5%
Gearing (%)	44.8%	44.6%	+ 0.2 pp
Average Interest Rates (%) *			
- Borrowings in Ringgit Malaysia	<mark>4.8%</mark>	4.9%	(0.1 pp)
- Borrowings in Australian Dollar	4. <mark>6%</mark>	4.5%	+ 0.1 pp
Interest Cover * #	2.2 x	2.3 x	(0.1 x)

- * For the respective Quarter.
- ^ Excluding the effects of capitalised transaction costs.
- # Computed as NPI / Finance Cost
- [@] The interest rate is largely hedged and fixed at 4.76%

DEBT HEADROOM OF ~RM1,400 million FOR ACQUISITIONS



Notes:

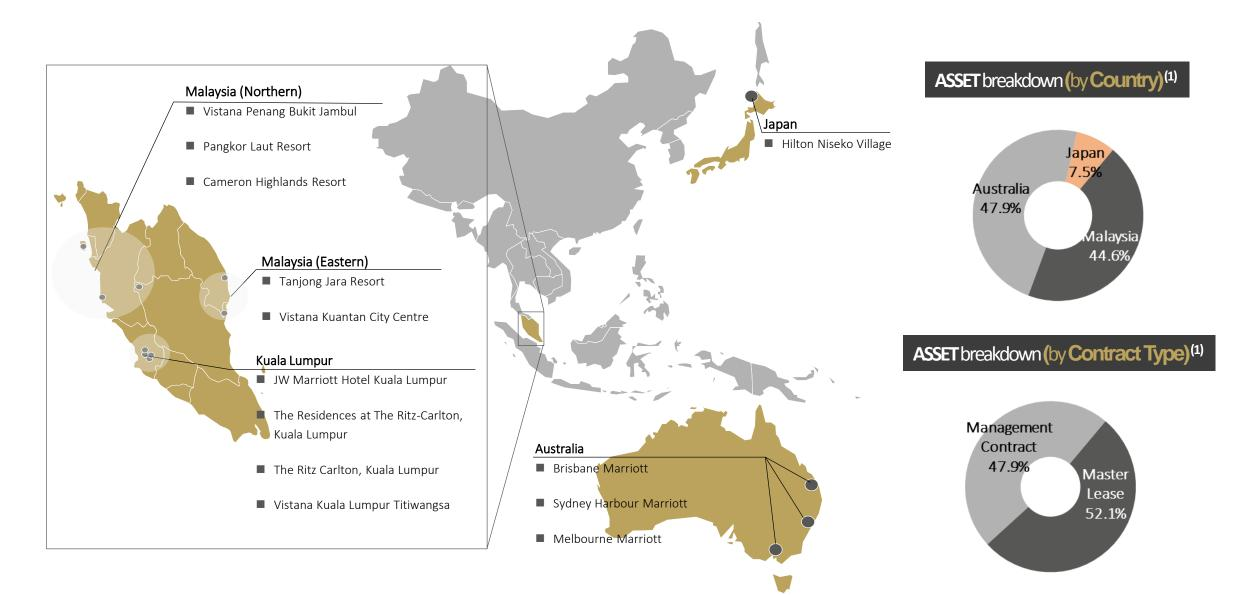
^ Excluding the effects of capitalised transaction costs.

Asset management

13

Vistana Penang Bukit Jambul Pulau Pinang, Malaysia

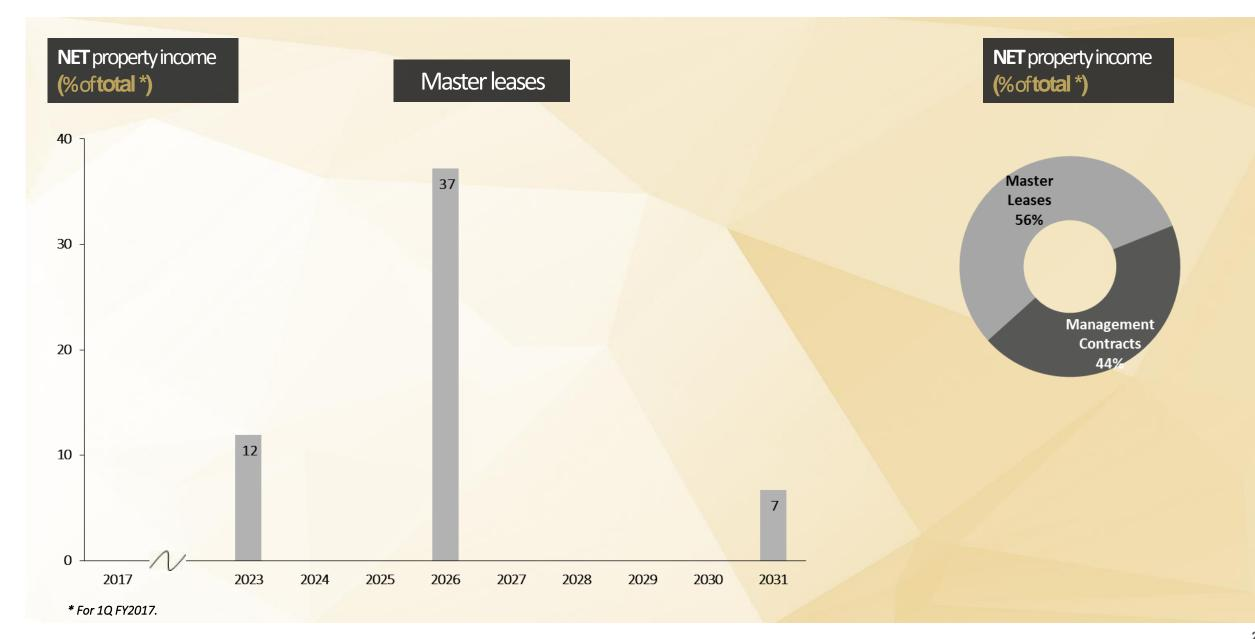
LUXURY HOTELS & SERVICED RESIDENCES IN **3 COUNTRIES**



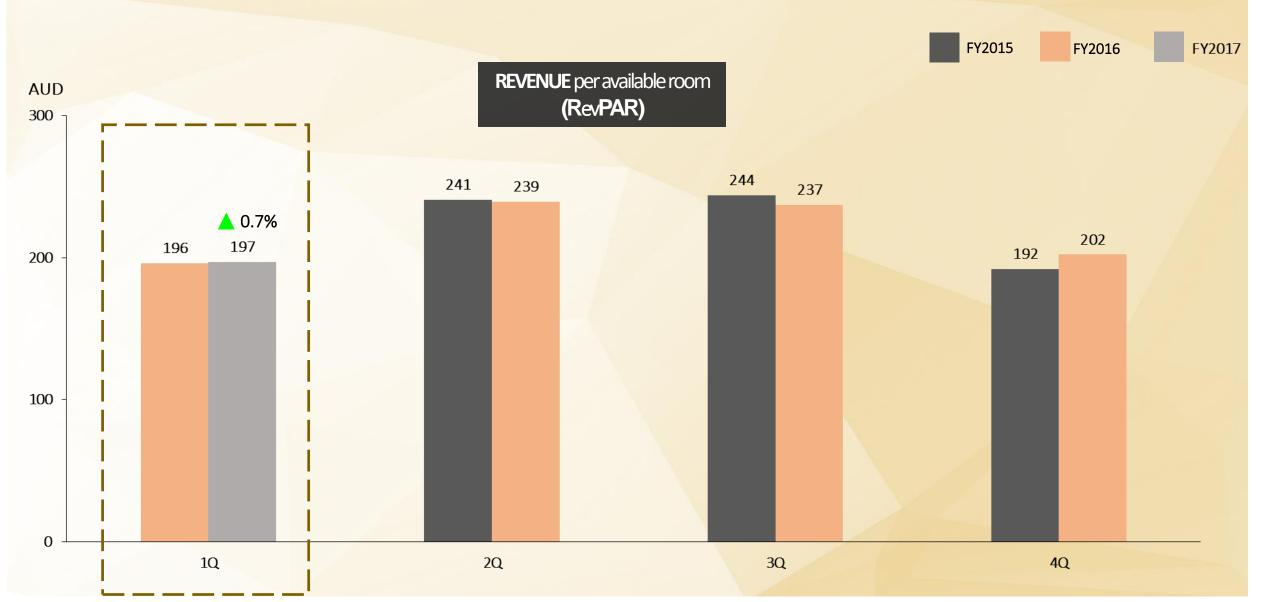
PORTFOLIO OCCUPANCY

	FY2011	FY2012	FY2013	FY2014	FY2015	FY2016	1Q FY2017
Malaysia Under Master Leases							
Japan	Japan Under Master Lease						
Australia	_	-	83.1% ⁽¹⁾	84.2%	84.4%	86.4%	84.9%

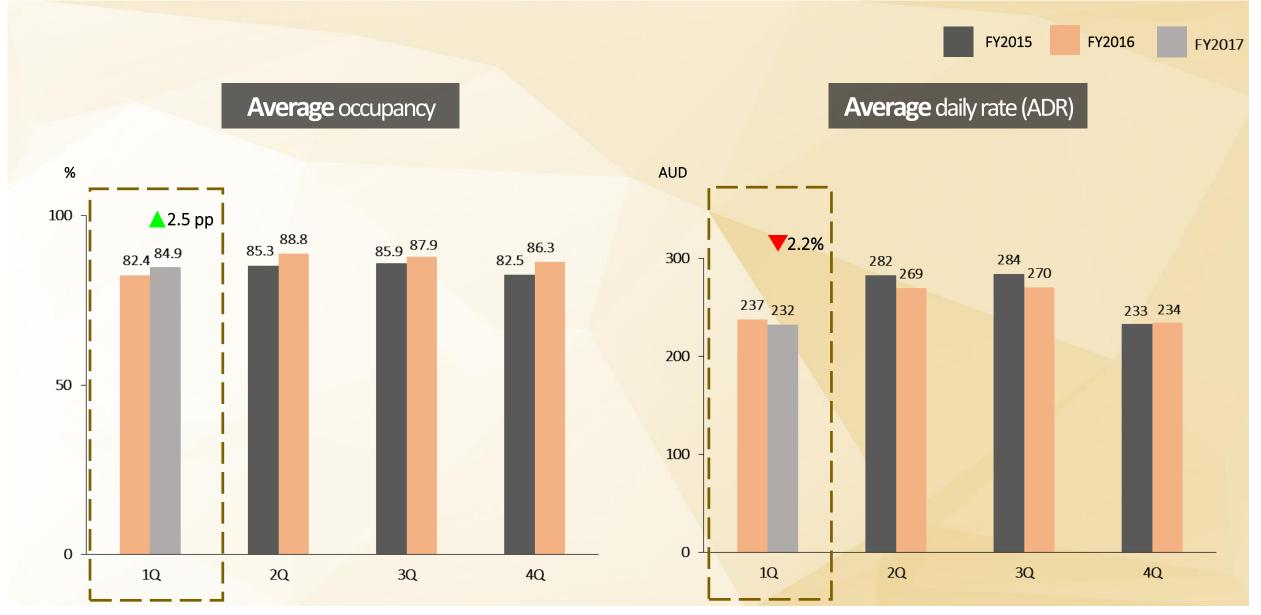
MASTER LEASES EXPIRY PROFILE



AUSTRALIA HOTEL PERFORMANCES (1 OF 2)



AUSTRALIA HOTEL PERFORMANCES (2 OF 2)







Hilton Niseko Village Hokkaido, Japan

JW MARRIOTT HOTEL KUALA LUMPUR

YTL HOSPITALITY REIT

Address	No. 183, Jalan Bukit Bintang, 55100 Kuala Lumpur
Description	A 5-star hotel with 561 rooms located on part of an 8-level podium block and entire 24-level tower block of Starhill Gallery together with car park bays located partially at basement 1 and 4 and the entire basement 2, 3 and 5 of JW Marriott Hotel Kuala Lumpur
Tenure	Freehold
Master lease expiry	31 December 2023
Master lease remaining ⁽¹⁾	7 years
Annual rental ⁽²⁾	RM24.4 million
No. of rooms	561
Acquisition date	16 December 2005
Valuation ⁽³⁾	RM410 million



- 1. Lease remaining calculated as at 30 September 2016. There is an option for the lessee to renew the lease upon expiry.
- 2. Derived by annualising the applicable monthly rental as at 30 September 2016.
- 3. As at 31 May 2016.

THE RESIDENCES AT THE RITZ CARLTON, KUALA LUMPUR

YTL HOSPITALITY REIT

Address	No. 2, Jalan Yap Tai Chi, Off Jalan Imbi, 55100 Kuala Lumpur
Description	Parcel 1: 60 units of serviced apartments, 4 levels of commercial podium, 1 level of facilities deck and 2 levels of basement car parks
	Parcel 2: 50 units of serviced apartments and 4 units of penthouses including 1 level of basement car park
Tenure	Freehold
Master lease expiry	30 June 2031
Master lease remaining ⁽¹⁾	15 years
Annual rental ⁽²⁾	RM13.23 million
No. of rooms	114
Acquisition date	16 May 2007 & 15 November 2011
Valuation ⁽³⁾	Parcel 1: RM163 million Parcel 2: RM 91 million



Notes:

- 1. Lease remaining calculated as at 30 September 2016. There is an option for the lessee to renew the lease upon expiry.
- 2. Derived by annualising the applicable monthly rental as at 30 September 2016.

3. As at 31 May 2016.

THE RITZ-CARLTON, KUALA LUMPUR

YTL HOSPITALITY REIT

Address	No. 168, Jalan Imbi, 55100 Kuala Lumpur
Description	22-storey 5-star hotel building comprising 251 rooms with 4-storey basement car parks
Tenure	Freehold
Master lease expiry	14 November 2026
Master lease remaining ⁽¹⁾	10 years
Annual rental ⁽²⁾	RM19.25 million ⁽³⁾
No. of rooms	251
Acquisition date	15 November 2011
Valuation ⁽⁴⁾	RM320 million



- 1. Lease remaining calculated as at 30 September 2016. There is an option for the lessee to renew the lease upon expiry.
- 2. Derived by annualising the applicable monthly rental as at 30 September 2016.
- 3. Rental increased to RM20.21 million effective 15 November 2016.
- 4. As at 31 May 2016.

VISTANA PENANG BUKIT JAMBUL

YTL HOSPITALITY REIT

Address	No. 213, Jalan Bukit Gambier, Bukit Jambul, 11950 Pulau Pinang
Description	17-storey Tower A with 238 hotel rooms and 26-storey Tower B with 189 hotel suites with an annexed 3-storey podium
Tenure	99-year leasehold expiring on 27 October 2094
Master lease expiry	14 November 2026
Master lease remaining ⁽¹⁾	10 years
Annual rental ⁽²⁾	RM8.2 million ⁽³⁾
No. of rooms	427
Acquisition date	15 November 2011
Valuation ⁽⁴⁾	RM117 million



- 1. Lease remaining calculated as at 30 September 2016. There is an option for the lessee to renew the lease upon expiry.
- 2. Derived by annualising the applicable monthly rental as at 30 September 2016.
- 3. Rental increased to RM8.61 million effective 15 November 2016.
- 4. As at 31 May 2016.

VISTANA KUALA LUMPUR TITIWANGSA

YTL HOSPITALITY REIT

Address	No. 9, Jalan Lumut, Off Jalan Ipoh, 50400 Kuala Lumpur
Description	17-storey hotel building with 364 rooms and 2-storey basement car parks
Tenure	Freehold
Master lease expiry	14 November 2026
Master lease remaining ⁽¹⁾	10 years
Annual rental ⁽²⁾	RM8.2 million ⁽³⁾
No. of rooms	364
Acquisition date	15 November 2011
Valuation ⁽⁴⁾	RM125 million



- 1. Lease remaining calculated as at 30 September 2016. There is an option for the lessee to renew the lease upon expiry.
- 2. Derived by annualising the applicable monthly rental as at 30 September 2016.
- 3. Rental increased to RM8.61 million effective 15 November 2016.
- 4. As at 31 May 2016.

VISTANA KUANTAN CITY CENTRE

YTL HOSPITALITY REIT

Address	Jalan Teluk Sisek, 25000 Kuantan, Pahang
Description	8-storey hotel building with 215 rooms
Tenure	99-year leasehold expiring on 11 July 2092
Master lease expiry	14 November 2026
Master lease remaining ⁽¹⁾	10 years
Annual rental ⁽²⁾	RM6.0 million ⁽³⁾
No. of rooms	215
Acquisition date	15 November 2011
Valuation ⁽⁴⁾	RM86 million



- 1. Lease remaining calculated as at 30 September 2016. There is an option for the lessee to renew the lease upon expiry.
- 2. Derived by annualising the applicable monthly rental as at 30 September 2016.
- 3. Rental increased to RM6.30 million effective 15 November 2016.
- 4. As at 31 May 2016.

PANGKOR LAUT RESORT

YTL HOSPITALITY REIT

Address	Pangkor Laut Island, 32200 Lumut, Perak Darul Ridzuan
Description	36 units of Garden Villas, 52 units of Hill Villas, 8 units of Beach Villas and 1 unit of Pavarotti Suite
Tenure	99-year registered lease expiring on 21 May 2095
Master lease expiry	14 November 2026
Master lease remaining ⁽¹⁾	10 years
Annual rental ⁽²⁾	RM8.4 million ⁽³⁾
No. of rooms	97
Acquisition date	15 November 2011
Valuation ⁽⁴⁾	RM114 million



- 1. Lease remaining calculated as at 30 September 2016. There is an option for the lessee to renew the lease upon expiry.
- 2. Derived by annualising the applicable monthly rental as at 30 September 2016.
- 3. Rental increased to RM8.82 million effective 15 November 2016.
- 4. As at 31 May 2016.

TANJONG JARA RESORT

YTL HOSPITALITY REIT

Address	Batu 8, Off Jalan Dungun, 23000 Dungun, Terengganu Darul Iman
Description	Small luxury boutique resort with 100 rooms
Tenure	60-year leasehold expiring on 4 December 2067
Master lease expiry	14 November 2026
Master lease remaining ⁽¹⁾	10 years
Annual rental ⁽²⁾	RM7.0 million ⁽³⁾
No. of rooms	100
Acquisition date	15 November 2011
Valuation ⁽⁴⁾	RM101 million



Notes:

- 1. Lease remaining calculated as at 30 September 2016. There is an option for the lessee to renew the lease upon expiry.
- 2. Derived by annualising the applicable monthly rental as at 30 September 2016.
- 3. Rental increased to RM7.35 million effective 15 November 2016.

4. As at 31 May 2016.

CAMERON HIGHLANDS RESORT

YTL HOSPITALITY REIT

Address	By the Golf Course, 39000 Tanah Rata, Cameron Highlands, Pahang Darul Makmur
Description	3-storey luxury resort with a 2-storey spa village block with 56 rooms and suites and a single storey building
Tenure	99-year leasehold expiring on 9 December 2108
Master lease expiry	14 November 2026
Master lease remaining ⁽¹⁾	10 years
Annual rental ⁽²⁾	RM4.0 million ⁽³⁾
No. of rooms	56
Acquisition date	15 November 2011
Valuation ⁽⁴⁾	RM59 million



- 1. Lease remaining calculated as at 30 September 2016. There is an option for the lessee to renew the lease upon expiry.
- 2. Derived by annualising the applicable monthly rental as at 30 September 2016.
- 3. Rental increased to RM4.20 million effective 15 November 2016.
- 4. As at 31 May 2016.

HILTON NISEKO VILLAGE

YTL HOSPITALITY REIT

Address	Aza-Soga, Niseko-cho, Abuta-gun, Hokkaido
Description	16-storey hotel building with 1-storey of basement comprising 506 rooms
Tenure	Freehold
Master lease expiry	21 December 2026
Master lease remaining ⁽¹⁾	10 years
Annual rental ⁽²⁾	RM15.54 million
No. of rooms	506
Acquisition date	22 December 2011
Valuation ^(3, 4)	JPY6,570 million (RM268.6 million)




- 1. Lease remaining calculated as at 30 September 2016. There is an option for the lessee to renew the lease upon expiry.
- 2. Derived by annualising the applicable monthly rental as at 30 September 2016.
- 3. As at 31 May 2016.
- 4. RM equivalent based on the exchange rate of JPY100:RM4.0881 as at 30 September 2016.

SYDNEY HARBOUR MARRIOTT

YTL HOSPITALITY REIT

Address	30 Pitt Street, Sydney, New South Wales
Description	33-storey hotel building with central atrium comprising 595 rooms including 3 levels of basement with car parking bays
Tenure	Freehold
No. of rooms	595
Acquisition date	29 November 2012
Valuation ^(1, 2)	AUD380 million (RM1,202.0 million)



Notes:


1. As at 31 May 2016.

2. RM equivalent based on the exchange rate of A\$1.00:RM3.1632 as at 30 September 2016.

BRISBANE MARRIOTT

YTL HOSPITALITY REIT

515 Queen Street, Brisbane, Queensland
28-storey hotel building comprising 267 rooms with 3 levels of basement with car parking bays
Freehold
267
29 November 2012
AUD87 million (RM275.2 million)



Notes:


1. As at 31 May 2016.

2. RM equivalent based on the exchange rate of A\$1.00:RM3.1632 as at 30 September 2016.

MELBOURNE MARRIOTT

YTL HOSPITALITY REIT

Address	Corner Exhibition and Lonsdale Streets, Melbourne, Victoria
Description	16-storey hotel building comprising 186 rooms with 5 split levels of car park
Tenure	Freehold
No. of rooms	186
Acquisition date	29 November 2012
Valuation ^(1, 2)	AUD77.4 million (RM244.8 million)



Notes:

1. As at 31 May 2016.

2. RM equivalent based on the exchange rate of A\$1.00:RM3.1632 as at 30 September 2016.

DISCLAIMER

YTL HOSPITALITY REIT

This presentation shall be read in conjunction with YTL Hospitality REIT's interim financial report for the quarter ended 30 September 2016, a copy of which is available on <u>www.bursamalaysia.com</u> and <u>www.ytlhospitalityreit.com</u>.

This presentation is for information purposes only and does not constitute an offer, invitation, solicitation or advertisement with respect to the purchase or sale or subscription of any units or securities of YTL Hospitality REIT and no part of it shall form the basis of, or be relied on in connection with, any contract, commitment, credit evaluation or investment decision whatsoever or any recommendation to subscribe, sell or purchase any units or securities of YTL Hospitality REIT. Each interested party should make its own independent assessment and obtain its own independent legal or other advice thereon.

This presentation may not be used for any purpose, may not be distributed to or disclosed to or filed with any other person including any government or regulatory authority, and may not be reproduced in any form, in whole or in part.

This presentation is not intended for distribution, publication or use in the United States or any other countries or jurisdiction prohibited or restricted by its applicable laws. Neither this document nor any part or copy of it may be taken or transmitted into the United States or distributed, directly or indirectly, in the United States.

This presentation may contain forward looking statements which are subject to changes due to a number of risks, uncertainties and assumptions. Representative examples of these factors include (without limitation) general industry and economic conditions, interest rate trends, cost of capital and capital availability including availability of financing in the amounts and on the terms necessary to support future business, availability of real estate properties, competition from other companies/entities, changes in operating expenses including employee wages, benefits and training and property expenses and regulatory and public policy changes. These forward looking statements are based on estimates and assumptions of the management's current view of future events and these forward looking statements speak only as at the date of which they are made. None of YTL Hospitality REIT, its trustee, its manager, any of its or their respective agents, employees or advisors intends or has any duty or obligation to supplement, amend, update or revise any forward looking statement contained herein to reflect any changes in circumstances, conditions, events or expectations upon which any such forward looking statement is based. Past performance is not necessarily indicative of its future performance. Nothing in this presentation is, or should be relied on, as a promise or representation as to the future.

Neither YTL Hospitality REIT, its trustee, its manager, any of its or their respective agents, employees or advisors accept any liability or responsibility for the accuracy or reliability or completeness of, nor makes nor will make any representation or warranty, express or implied, with respect to, the information contained in this presentation or on which this presentation is based.

Any discrepancy between the individual amounts and the total thereof in this document is due to rounding.

YTL HOSPITALITY REIT

PINTAR PROJEK SDN BHD

314009-W

Manager of YTL Hospitality REIT

11th Floor Yeoh Tiong Lay Plaza 55 Jalan Bukit Bintang 55100 Kuala Lumpur Malaysia

Tel: 603 2117 0088 603 2142 6633 Fax: 603 2141 2703 Email: ir@ytlhospitalityreit.com www.ytlhospitalityreit.com